

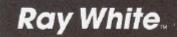
Knox Gardens Cricket Club

SEASON 2006/07 THE SEASON IN REVIEW

RESULTS, HIGHLIGHTS & STATISITCS



PROUDLY SUPPORTING LOCAL CRICKET



WANTIRNA

211 Stud Road, WANTIRNA 3152

on 9800 2222 for all your real estate needs.



DFO Moorabbin

For some of the best deals in Melbourne, Call Ray on 9581 1900

Journal

The heart of Knox local news every week

Knox Gardens thanks you for your support

New Image Hair Design

Phone us on 9887 2311



Princes Hwy, Clayton. Next to Macdonalds

Call Cameron Taylor on **0410 561 561**



Proudly supporting local cricket







Presidents Report

Firstly we should thank all those teams that represented the club in the finals campaigns this season. Congratulations for reaching the semi-finals go to the Vets 1 and Vets 2 teams, the Under17 (1) and Under 17 (2) s and to our three Senior teams in De Coite, Division 4 and Division 7. It was unfortunate for those teams that missed out in the semi-finals, but the success the 17 (1)'s and Div 4 sides had in winning their grand Finals was great for all the club, and especially those players and coaches that were a part of those sides during the year.

Throughout the year all our teams acquitted themselves very well, with the Under 13 teams and the Under 15 side improving strongly during the year, and the B2 One day team, performing very well after the break, and but for a slow start to the year could have played in the finals.

Our thanks go to Ray Borg and the captains for keeping practice running smoothly and to the selectors for all their efforts during the season. To all our junior team Coaches, Managers, Scorers and general helpers; the club is always grateful for the efforts you put in to help our future talent develop. It was great to see Rhys Thomas (U13) and Dane Vernon (U17); two of our senior players come back for another year of junior coaching.

Again, our successful Milo Have-a-go program was co-ordinated by David Hancock, with help from Richard Taylor and Jason Buljabasic and the other players and parents that helped from time to time. The club organised a Junior Coaching Clinic before the season, which was well supported by local boys and girls. We also organised a junior pre-season training camp. To all those that gave of their time to support the club's efforts, please accept our thanks and appreciation, but a special mention for Andrew Hawkes, who took on the Junior Coordinators role this year. Well done, and thanks from the whole club.

It takes a lot effort to run such a club, but it also requires in the order of \$50,000 to maintain the standards that we offer. To this end we have held some very successful fundraising events to help keep fees down to the levels they are. I am sure that all those who came to any of the functions, Sportsman's Lunch, Melbourne Cup, Knox Gardens Idol and cocktail night, the Quiz Night or the Monster Raffle Luncheon had a great time. However, it was ery noticeable this year that we had very poor response from most of our Junior community. If we are to keep fee rises to a minimum, we must get support throughout the whole club.

The club extends its gratitude to all those who made these functions a success, especially the wives and partners who helped so tirelessly. To all those on the committee that energetically keep the club going forward, our thanks and congratulations for a great year.

Peter Webb, President







For a great night out visit the

Wantirna Club

Knox Gardens Cricket Club thanks you for your support

To book your next function call us on 9801 5555 or visit us at 350 Stud Road, Wantirna.

Proud sponsors of Knox Gardens Cricket Club



www.autobarn.com.au
25 stores all over Melbourne







1st XI

Leading up to October last year, season 2006-2007 was already shaping up to be a very exciting and very successful one for the club. Everyone was training hard and ready to improve on the extreme disappointment of our previous season. The focus at that early stage was our fitness and discipline, which was a notable absentee from the 2005-2006 season in Topline. As we came back from the higher grade it became evident to us all that if we wanted to be a force in Topline we had to improve our fitness, discipline and determination to succeed.

Our discipline along with our talent in the bowling and fielding aspects of our game has been our major strength in the past seasons and was evident again this year. However, one thing that has been noted by numerous players in the team is the growing confidence in our batting throughout the order. Looking through the scorebook I found it hard to find batsmen that didn't improve on last year, which to me says that the club is on the way up and with all the talent coming through our lower grades, the improvement is sure to continue.

We couldn't have asked for a better start to the season, this was the beginning we were striving for. It was evident that the hard pre season was paying off big time. On top of the ladder without a loss and with some pretty big scores on the board it couldn't have got any better for us. Unfortunately the annoying one-day game straight up after Christmas caught us well and truly off our game, having had a bit too much fun over the break and we registered our first loss to the Footballers. From here on in we struggled to find any form of consistency for the remainder of the season.

We suffered a major blow in our path to the finals with a loss to Sth Belgrave, it was then touch and go as to whether we would play off in the finals. Round eleven arrived, Knoxfield vs. Knox Gardens. A game we had to win outright to snare forth position, and a spot in the finals. This is one that I wont forget for a very, very long time. We bowled first and in 62 overs dismissed Knoxfield for 146 Condon 4/37, Wild 3/21). We started our run chase and were in trouble early with the score at 4/10, but Jeremy Mackinnon (55) and Rhys Marget (46) put together a superb partnership of 73 and with Shannon Small (47) at the crease the 1st innings win was never in doubt. Despite being 5 wickets down when the target was passed, we were dismissed for 183, a lead of just 37. In the 2nd innings Jarrod Condon (2/27) and Adam Wild (3/25) did the job once again with the new ball. Shannon Small then moved in quickly to take 3/4 of 2.1 overs. Knoxfield were all out for 99 and an overall lead of 62. The boys got over the line in the last over of the day, scoring the 62 of just 6 overs, with a lovely cameo from MotM Shannon Small of 29*.

A few special mentions need to go to the two junior guys in the team that continually show up the older guys. Jarrod Butcher and Wayne McInerney shone bright at the top of the order again this year making a couple of hundred runs each and both notching up their first senior hundred. It seems their mentality is anything you can do I can do better, and while they keep hitting hundreds for the club I'm more than happy for it to continue.







In previous years Jarrod has shown his maturity, fitting in and earning the utmost respect from the rest of the senior group, this year was no exception. His bowling has also shown signs of improvement in the overs he bowled throughout the year and will play a big part in the ongoing success of the club.

Wayne has been sensational again this year having only played one or two games last year he showed enormous courage opening the batting with myself in his first full season in the ones. The runs flowed for him throughout the season giving him a great stepping-stone into his future at district level. Wayne's batting wasn't his only input to the team; his clean hands behind the stumps played a vital role throughout the season.

I want to thank my vice captain Adam Wild and also congratulate him for a great season with the ball. You played another pivotal part in our success this year and your captaincy in my absence holds the club in good stead for the seasons to come. I also wish to thank Rhys Marget and Jeremy MacKinnon for your help both on and off the field this year. With all your knowledge of the game I would be stupid to ignore your views and take it all upon myself. You have all been great support for me and I couldn't have done it without you.

To captain a side with so many young experienced players is a great honour for myself. To captain a guy (Rhys Marget) that I looked up to throughout my junior playing days is a huge thrill for me and I am extremely grateful for the opportunity I have been given. I don't have any regrets besides my own personal performances with the bat but can safely say that I have given everything to the team in trying to make us a stronger club. Looking ahead to the future I have no doubt that Knox Gardens is on the way up and with the same tough, fitness based pre season and determination it could be sooner rather than later.

I wish everyone, all the best in the future and look forward to hearing of some big scores next year.

Cheers Mark Dalton.





Innings: All Innir	
Finals: Not Incl. Finals	
Comp: Seniors	
Season: 2006/2007	
Team: 1st XI	

		_		
	CC TOY Pts Pts	8	æ	
	CC Pts	8	33	
	RO		-	
	фs	-	-	
	Cat	-	1	
	5WI Cat Stp RO		-	
	Best Bowl	1/32		
	Strk Rate	2.8 120 1/55		ľ
	Econ Strk Rate Rate	2.8	-	
s.	Avg	R	-	
stic	W R	ß		
tati	3	1		
r S	Σ	4	-	
Player Statistics	0	8		
П	Avg	ω	8.67	
	Scre	ω	8	
	50s/ 100s	- <i>f</i> -	-/-	
	2	ω	8	
	ON	-	-	
	I	1	3	
	9	1	2	
	Name	Adams, Daniel	lizzard, Brendan	

Name	9	ı	- Q	~	50s/ 100s	Ξå	Avg	0	Σ	3	~	Avg	Econ	Strk Rate	Best Bowl	SWI	Cat	g	8	25	₽ ₽
Adams, Daniel	н	H		ω	-/-	0	ω	8	4	7	R	R	20,	27	_					81	9
Blizzard, Brendan	7	m		Я	<i>÷</i>	8	8.67					,		١.	'	,	п			8	ਲ
Butcher, Jarrod	9	9	,	83	1/1	155	32.3	88	29	9	83	32.3	8,6	21	3/25	,	Ŋ			88	473
Candan, Jarrod	₽	Ħ	ო	88	- <i>f</i> -	8	83	146.4	4	42	88	14.71	2.4	8.7	4/37	,	н		,	88	23
Dalton, Mark	0	0	,	165	1/-	8	18,33	9	П	П	8	42	4	Ж	1/12	,	п			216	8
Fisher, Sam	ß	2		98	- <i>f</i> -	8	13.2	-								-	1			88	71
Marget, Rhys	7	ω	,	190	-/1	107	23.75	6.1	,	П	83	ន	8,6	32	1/6	-	9			88	88
McInerney, Wayne	듸	Ħ	'	346	-/1	116	22.36		,			,			,	,	47		,	379	316
MdKinnon, Jeremy	Ħ	Ħ	,	213	2/-	ď	19.36	,	,	,		,		1	,	,			٠	38	213
Reid, Sean	9	6	Э	191	- <i>f</i> -	88	31.83					,		•		-			П	235	196
Rutter, Andrew	ω	2	2	8	- <i>-</i> -	21*	16	8	92	7	159	22.71	2.7	90'6	3/21	-	2		ī	196	163
Small, Shannon	Ŋ	9	2	601	- <i>f</i> -	47*	27.25	47.1	ω	13	154	11,85	33	21.8	4/41	-				317	84
Thorpe, Jarrod	6	9	3	29	- <i>f</i> -	24*	22.33	25.2	31	8	992	14.78	2.9	30.8	4/24	-	2			320	297
Van Lith, Matt	7	7	2	8	- <i>}</i> -	8	13	19	2	2	92	8	4	<i>/</i> S	1/13	-	1			114	R
Wild, Adam	11	7	3	83	- <i>f</i> -	8	21.75	162.2	4	33	375	12.1	2.3	31.4	6/34	1	2			602	505
Wilkinson, Simon	2	1	1	-	- <i>f</i> -	*0	-	13	1		47	-	3.6	-	0/16	-				0	0
Zandt, Adrian	2	Ю	1	12	- <i>f</i> -	8	9	37.4	7	7	118	16.86	3.2	32,3	5/70	1	1			116	97
Total Players:	17																				





Innings: All Inr	
Finals: Not Incl. Finals	
Comp: Seniors	
Season: 2006/2007	
Team: 1st XI	

Partnership Statistics

			Pari	Partnerships for 1st XI			
	Wicket			Best Partnership			
Wicket	Vicket Avg P'Ship	Best P'Ship Runs	Player Out	Player Not Out	Round	Opponent	Innings
1	14.91	66	McInemey, Wayne	Dalton, Mark	4	Ferntree Gully	1st Innings
2	22.5	86	Butcher, Jarrod	Dalton, Mark	9	Upwey	1st Innings
3	24.09	157	McKinnon, Jeremy	Butcher, Jarrod	5	The Basin	1st Innings
4	28.5	92	Fisher, Sam	McInemey, Wayne	2	Johnson Park	1st Innings
5	35,36	801	Marget, Rhys	Reid, Sean	6	Upper FTG	1st Innings
9	25.9	89	McKinnon, Jeremy	Small, Shannon	11	Knoxfield	1st Innings
7	24.36	95	Candan, Jarrod	Reid, Sean	01	Sth Belgrave	1st Innings
8	12.57	Œ	McInerney, Wayne	Candan, Jarrod	2	Johnson Park	1st Innings
6	16.43	44	Candan, Jarrod	Wild, Adam	2	Johnson Park	1st Innings
10	18.14	<i>/</i> S	wild, Adam	Thorpe, Jarrod	01	Sth Belgrave	1st Innings





20.33 30.82

Avg 53

for 1st XI

18.25 21.91

31.33

ω σ

McKinnon, Jeremy

유

디

10.5

4.4

All Ir
Innings:
Finals
Finals: Not Incl.
Comp: Seniors
Season: 2006/2007
Team: 1st XI

Batting Statistics

17.5 44.7

7.9 5.3 7.9

tot 1ct	5				_	_				_			1:	sition		OURS	덤	임	11	임	=	1
Diemiceale for 1ct	CIDCCIIIICIA	How Out	Not Out	Caught	Bowled	Run Out	ВW	Hit Wicket	Stumped	Caught Behind	Caught & Bowled	Unknown	Totals	Avo hv Batting Position	o de la constante de la consta	Kuns	8	244	68	219	241	717
		_							0,	Cal	Oanio	_		Avah		P0s.		7	m	4	ı	,
		%	9.62	35.96	17.54	19.3	7.02	4.39	2.63	-	88			88	88	'	8	8			Dirke	22430
ar 1c+ VI	121.01	*	11	41	90	22	8	2	С	-	1	-		П	-		,	1	114	s for 1st X		
Crorec for 1ct VI	OCOLES II	Score	Ducks	6-*0	10 - 19	20 - 29	30 - 39	40 - 49	50 - 59	69 - 09	62 - 02	68 - 08	66 - 06	100 - 109	110 - 129	130 - 140	- OUT	+ 007	Totals	Most Ducks for 1st X1	Mamo	2000
		int	e Basin	son Park	per FTG	e Basin	pwey	noxfield	per FTG		Day	8	8	18			Ava	8	} 8	3 K	31,83	
emanence for 1ct VI	TOTEL DIS	Opponent	Rnd 5 vs The Basin	Rnd 2 vs Johnson Park	Rnd 9 vs Upper FTG	Rnd 5 vs The Basin	Rnd 6 vs Upwey	Rnd 11 vs Knoxfield	Rnd 9 vs Upper FTG	1st XI	Pilne	83	8 8	3 8	2	1st XI	Runs	333	3 8	900	151	
o succusion.		Runs	155	116	201	6/	88	B	8	Runs for 1st XI		7		و چ	2	t Avg for 1st XI		Ţ	3 7	2		
Roct Dorfor	Descrett	Name	Butcher, Jarrod	Mcnerney, Wayne	Marget, Rhys	McKinnon, Jeremy	Butcher, Jarrod	McKinnon, Jeremy	Dalton, Mark	Most R	omeN	Butrher, Jarrod	Condon larrod	McTherney, Wayne	PLI (COLIDA INI-	Best	Name	bower worked	Condon Target	Caldaly Jaire	Kelu, seari	





Innings: All
Finals: Not Incl. Finals
Comp: Seniors
Season: 2006/2007
Team: 1st XI

Innings

Bowling Statistics

se for 1st XI	Most Wickets for 1st XI	1st XI		Wicket Hauls for 1st XI	s for 1st XI
Opponent	Name	Wickets	Avg	Haul	#
Rnd 8 vs Lysterfield	Wld, Adam	ਲ	12.1	1	R
and 10 vs Sth Belgrave	Condon, Jarrod	72	14.71	2	7
Rnd 1 vs Aura Vale	Thorpe, Jarrod	83	14.78	е	15
and 4 vs Ferntree Gully	Best Bowling Ava for 1st XI	or 1st XI		4	4
Rnd 11 vs Knoxfield	Name	Wickets	Ava	ហ	1
Rnd 2 vs Johnson Park	Small. Shannon	53	11.85	9	1
Rnd 11 vs Knoxfield	Wld. Adam	<u>جم ا</u>	12.1	7	-
and 4 vs Ferntree Gully	Condon Jarrod	3 75	14.71	ω	1
Rnd 1 vs Aura Vale	אסיינים (יינים)	1	-	6	1
Rnd 9 vs Upper FTG	Best Economy Rate for 1st XI	for 1stXI		9	,
Rnd 11 vs Knowfield	Name	Overs	Econ	1	
Rnd 5 vs The Basin	Wild, Adam	161.8	2.32		
Rnd 8 vs Lysterfield	Candan, Jarrod	146,4	2,41		
Rnd 6 vs Upwey	Rutter, Andrew	8	2.69		
Rnd 11 vs Knoxfield	Best Strike Rate for 1st XI	or 1st XI			
Rnd 5 vs The Basin	Name	Overs	S/R		
Rnd 2 vs Johnson Park	Wilkinson, Simon	ಚ	0		
Rnd 9 vs Upper FTG	Small, Shannon	47.1	21.8		
Rnd 3 vs Monbulk	Thorpe, Jarrod	92.2	30.8		

줐 83 93 3,32 93 8 88 8 8 8 88 8

Wld, Adam

Small, Shannon

Condon, Jarrod

Thorpe, Jarrod

Wild, Adam

Thorpe, Jarrod

Wild, Adam Wild, Adam

3/14

Condon, Jarrod Rutter, Andrew

3/

Wild, Adam

3/21





Rnd 3 vs Manbulk

Rnd 6 vs Upwey

Condon, Jarrod Condon, Jarrod Butcher, Jarrod

4/41 3/4

Small, Shannon

Small, Shannon

4/37

Condon, Jarrod

Thorpe, Jarrod

Wild, Adam

Zandt, Adrian

<u>%</u> 2 47 4/24

Wild, Adam

Best Performances for 1st XI

dgrave

Innings: All Innings	
Finals: Not Incl. Finals	
Comp: Seniors	
Season: 2006/2007	
Team: 1st XI	

Game Statistics

Summary for 1st XI	I	Summary for 1st XI		2	Results For 1st XI	r 1st XI
Batting		Bowling		Result		8
Innings	12	Innings	ET	Win		
Dedarations	,	Delarations		SSOT		
Overs	665.1	Overs	694.2	Draw		
Maidens		Maidens	179	Totals		
Wickets	\$	Wickets	118	ao I	oct Grove	Lossoct Grove for 1ct V
Rurs	2313	Rurs	2074	Srore	est or or	Ornanon
Rurs / Over	3.48	Rurs / Over	2,99	10/180	prd 1	and 10 vs Othor
Runs / Wicket	24.61	Runs / Wicket	17.58	201100		
Balls / Wicket	42.46	Balls / Wicket	35,31	High	est Score	Highest Score for 1st >
Bves	29	Byes	4	Score		Opponen
LegByes	£	LegByes	19	6/319	Rnc	Rnd 5 vs The
Wides	ß	Wdes	61			
NoBalls	4	NoBalls	19			
Total Extrac	900	Total Evitan	Ď			










Proud sponsors of Knox Gardens Cricket Club 2006/07

For all your Graphic Design, Printing, Advertising and Creative requirements

Call Neil Cripps on 9801 2377





Supporting young cricketers in the community.







2nd XI - Porno's Princes

This season the Second XI team was filled with a sexy mix of youth and experience, two vital ingredients for success. Throughout the season we won 7 games and lost four, placing us third on the table going into the finals. From a captain's point of view, it was particularly pleasing to see the resolve of the players after a loss. The club as a whole felt losses deeply this season and the way the Second XI in particular responded to them was a credit to the team and the club.

Selection protocol was overhauled and personal appearance no longer held back talented ugly players. It didn't matter if you had a wooden leg, nails in your bat or just loved cold tomato soup and strippers; this was an ordinary bunch of guys, who together played some extra ordinary cricket.

Adam Metherall (114 runs in finals), Brendan Blizzard (208* Round 1) and Richard Taylor (5-19 Round 6) stepped up a level and had their best seasons so far and 06/07 also saw the emergence of scintillating new talent in Josh Gregory (46 Grand Final), Josh Phillips (58 Round 10) and Matthew Young (4-8 Round 2).

Despite his looks and a severe case of "old', Ray Borg had a fantastic year with the bat. Easily the grittiest player in the team, Ramón frequently took his shovel out to the middle and dug in when it counted most, making many friends along the way.

Ben Mclean (67 Round 3) shook off his bad boy tag and downloaded the runs at will. Steadying the ship in the Grand Final, Ben's patient knock prevented the "you know what" from hitting the fan.

Matt Van Lith and Simon Wilkinson playing dashing cameos throughout the year, secured their finals spots and opened several cans of red hot whoop ass when required.

The Semi Final saw young gun Adam Metherall, and old cock Simon Wilkinson stand up to be counted with a stand of 78 to post a defendable score of 207. The following day saw Monbulk bowled out for 54. Wilkinson fought off a hangover to take 4-29 in support of Matt Van Lith's robotically good 6-12. Van Lith subsequently failed a drug test.

The Grand Final was a tightly fought contest, once again Adam Metherall (43) put late runs on the board after Josh Gregory's kick ass 46 and Josh Phillips's 38. Setting South Belgrave 205 to win, tight bowling from Wilkinson and Taylor saw the visitors tied down early until an unexpected wind gust and bowling change saw the Porn-o-matic machine kick into action taking 4-17, (his first wicket since January 6). Dracula taking the final wicket to gain a very pornographic victory.

To the team, thank you for an unbelievable year. With so many talented players in one side it made my job as captain almost easy. Nothing left to do but savour the victory, enjoy it boys – you've earned it

Jason Buljabasic





Innings: All Innii
Finals: Not Incl. Finals
Comp: Seniors
Season: 2006/2007
Team: 2nd XI

Player Statistics

TOY Pts	g	187	408	8	271	174	88	161	317	345	4	4	1	169	Ŋ	æ	133	343	8	193	100	8	0	88	112	
CC Pts	83	902	644	88	862	191	42	177	349	88	44	4	1	186	9	88	146	228	92	212	110	98	0	317	123	
RO	-		1	-		-							-					•		1		-		1		
фs	,			,		,			1				-													
Cat	П	2	7	4	2	7		2	8	2			-	-		-	1	ო	2	4	0	ო		7	1	
SWI	,												-					1								
Best Bowl	,	4/24	0/2		4/73	1/3	2/8	2/38		4/13		0/0	-	1/13	,	3/38	4/30	5/19	2/3	1/11	1/10	2/10		4/8	2/10	
Strk Rate	,	83	-		38.2	仓	8	8	-	6/2	-			8	-	40.5	83	35.1	88	117.5	98	67.6		833	72	
Econ S Rate R	,	1.9	2		3.9	3.2	0.7	3.3	-	3.2	-	2.9		m	-	2.5	2.4	2,3	1.6	2.5	3.5	2.4		2.8	2.8	
Avg E	,	10.3	_		24.73	83	4	8	-	51	-		-	51	_	16.75	9.17	13.65	7.33	48.5	38.33	27.14		19	33.5	
A A	,	103	138		272 24	83	00	23	-	240	-	8			-	67 16	18 9	273 13	22 7.	97 4	115 38	190 27		317 17	E 79	
3		1 21	-		11 2	1	2	2		16 2		-	-	2		4	9	20 2	3	2	3 1	7		m Ω	2	
Σ	,	17	4	,	9	2	00	ю		 E1		ю		2		9	9	83	7	11	9	17		88	ю	
0	,	53.2	6		8	7.3	12	19	-	74.3	-	6		9	-	22	ន	116.5	14	39.1	88	78.5		115	72	
Avg	9	20.67	61.33	37.14	15.75	11.27	81	42	20.18	83	8		1	8	2	11.5	31.5	19.5	11.5	47.67	51	33.8		88	43.5	
Hi Scre	9	45 22	208* 6	86*	8 H	¥ 11	8	99	67 X	23	*8	*+	1	88	2	_	61 3	8	17 1	4	18*	98 8		17 8	2	
			Ι.	\vdash				•	_	_							_			٠		Ψ,				
50s/ 100s	<i>-</i> -	/ -	3 1/1	\vdash	-}- 9	- -	<i>}-</i>	5			-}-	-}-	<i>}-</i>	1/-	-}-	-}-	1/	-f-	/ -	3 2/		2	-}-	<i>-</i> -	1/-	
~	8	B	388	8	126	124	8	126	222	55	8	4	1	144	S	83	8	20	83	143	4	169	'	ß	8	
N N	'	'	П	m	'	'	'	'	П	1	П	2	'	1	'	'	'	ß	'	'	2	П	'	П	'	
I	П	m	7	9	ω	뀨	П	m	12	7	2	2	1	S	П	2	2	6	2	m	S	9	'	_	2	
9	Н	n	7	9	9	9	П	m	11	7	П	2	1	S	П	2	2	11	2	4	7	9	ı	Ħ	2	КЗ
Name	Adams, Braet	Adams, Daniel	Blizzard, Brendan	Borg, Ray	Buljabasic, Jason	Gregory, Joshua	Lines, Blake	Marget, Rhys	McLean, Ben	Metherell, Adam	Mills, John	Montague, Nathan	Perryman, Luke	Phillips, Josh	Reid, Sean	Rutter, Andrew	Small, Shannon	Taylor, Richard	Taylor, Simon	Van Lith, Matt	Vernon, Dane	Wilkinson, Simon	Wilson, Scott	Young, Matthew	Zandt, Adrian	Total Players:



Innings: All Inning	
Finals: Not Incl. Finals	
Comp: Seniors	
Season: 2006/2007	
Team: 2nd XI	

Partnership Statistics

			Part	Partnerships for 2nd XI			
	Wicket			Best Partnership			
Wicket Avg	Avg P'Ship	Best P'Ship Runs	Player Out	Player Not Out	Round	Opponent	Innings
1	24.82	В	Blizzard, Brendan	Gregary, Joshua	5	Manbulk	1st Innings
2	23.91	8	Md.ean, Ben	Blizzard, Brendan	1	Knoxfield	1st Innings
3	30,36	104*	Phillips, Josh	Small, Shannon	6	Sth Belgrave	1st Innings
4	56.2	145*	Blizzard, Brendan	Borg, Ray	1	Knoxfield	1st Innings
5	15.6	25	Md.ean, Ben	Borg, Ray	6	Sth Belgrave	1st Innings
9	38.56	91	Metherell, Adam	Wilkinson, Simon	9	Ferntree Gully	1st Innings
7	15	99	Wilkinson, Simon	Young, Matthew	9	Ferntree Gully	1st Innings
8	25.67	29	Buljabasic, Jason	Wilkinson, Simon	11	Upwey	1st Innings
6	7.44	æ	Vernon, Dane	Taylor, Richard	9	Ferntree Gully	1st Innings
10	15.14	47	Wilkinson, Simon	Taylor, Richard	5	Manbulk	1st Innings





38.44 34.78 26.33 17.88 21.83

> 143 21/2 9

15.2

의= σ ω

12,8

Я

42.55

듸 듸 井 σ σ

Avg

Outs

Position for 2nd XI

112

14.91 25.91

Innings: All Inning
Finals: Not Ind. Finals
Comp: Seniors
Season: 2006/2007
Team: 2nd XI

8

各 5i 8,5 3.6 4.5

> 4 m

 \Box

9 4 83

als for 2nd XI

10.7 60

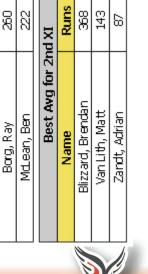
Ы m

8

2.7

Batting Statistics

Best Per	forman	Best Performances for 2nd XI		Scores for 2nd XI	r 2nd XI			Dismissa
Name	Runs	Opponent	nt	Score	#	%	Ĭ	How Out
Blizzard, Brendan	*802	Rnd 1 vs Knoxfield	oxfeld	Ducks	6	8.04	_	Not Out
Md.ean, Ben	29	Rnd 3 vs Sth Belgrave	3elgrave	6-*0	æ	29.46		Caught
Borg, Ray	*99	Rnd 6 vs Ferntree Gully	ree Gully	10 - 19	Rì	83.89		Bowled
Marget, Rhys	99	Rnd 7 vs The Basin	Basin	20 - 29	14	12.5	8	Run Out
Van Lith, Matt	22	Rnd 3 vs Sth Belgrave	3elgrave	30 - 39	91	8,8		B₩
Zandt, Adrian	49	Rnd 8 vs Manbulk	mbulk	40 - 49	Э	2.68	臣	Hit Wicket
Small, Shannon	61	Rnd 9 vs Sth Belgrave	3elgrave	50 - 59	9	5.36	ಹ	Stumped
Wilkinson, Simon	99	Rnd 6 vs Ferntree Gully	ree Gully	69 - 09		6.25	Öne	Caught Behind
Phillips, Josh	88	Rnd 10 vs Knoxfield	oxfield	07 - 07	,		Caud	Caught & Bowle
Marget, Rhys	B	Rnd 6 vs Ferntree Gully	ree Gully	80-89			ð	Unknown
Blizzard, Brendan	23	Rnd 3 vs Sth Belgrave	3elgrave	66-06	-			Totals
Metherell, Adam	25	Rnd 6 vs Ferntree Gully	ree Gully	100 - 109	-		Ava hv	Avo hv Battino
Van Lith, Matt	25	Rnd 11 vs Upwey	pwey	110 - 129	-		Doc	Princ
Wilkinson, Simon	8	Rnd 11 vs Upwey	pwey	130 - 149	-		-	858
Mos	tRuns	Most Runs for 2nd XI		150+	1	0.89	2	164
Name		Runs	Avg	Totals	112		m	83
Blizzard, Brendan	dan	328	61.33	Most Ducks for 2nd XI	for 2nd X	I	4	346
Borg, Ray	,	250	37.14	Name		Ducks	2	313
Md.ean, Ben	æ	222	20.18	Gregory, Joshua	æ	С	9	128
Boc	t Ava f	Boot Aug for 2nd YI					7	237
Ś	֚֚֚֝֞֝֝֝֝֜֜֝֜֜֝֜֜֝֜֜֜֜֜֜֜֜֜֜֜֜֜֜֜֜֜֜֜֜֜	70 20 20						



61,33 47.67 1 Б

AVG



Innings: All In	
Finals: Not Incl. Finals	
Comp: Seniors	
Season: 2006/2007	
Team: 2nd XI	

Bowling Statistics

Name		Description and an array of	
	Runs	Opponent	ž
Taylor, Richard 5	5/19	Rnd 6 vs Ferntree Gully	Taylor,
Young, Matthew 4	4/8	Rnd 2 vs Eildon Park	Young,
Metherell, Adam 4	4/13	Rnd 10 vs Knoxfield	Methere
Adams, Daniel 4,	4/24	Rnd 2 vs Eildon Park	Re
Small, Shannon 4	4/30	Rnd 9 vs Sth Belgrave	N
Buljabasic, Jason 4	4/73	Rnd 4 vs Upwey) llemo
Young, Matthew 3	3/18	Rnd 10 vs Knoxfield	Adamo
Adams, Daniel 3	3/38	Rnd 7 vs The Basin	Taylor
Rutter, Andrew 3	8,8	Rnd 1 vs Knoxfield	
Metherell, Adam 3	3/39	Rnd 3 vs Sth Belgrave	Bes
Adams, Daniel 3	3/43	Rnd 5 vs Manbulk	Ñ

ost Wickets for 2nd XI	2nd XI		Wicket Hauls for 2n	s for 2n
Je Je	Wickets	Avg	Haul	#
idhard	8	13.65	1	22
atthew	8	17.61	2	21
, Adam	97	15	е	S
			,	L
Bowling Avg for 2nd XI	ar 2nd XI		4-	٥
at at	Wirkete	Avn	5	1
2	TTICNOS	51.0	,	
nammon	9	9.17	٥	'
Daniel	₽	10.3	7	1
idos d	8 8	12.65	8	•
3 0 0	3	000	6	
Economy Rate for 2nd XI	for 2nd XI		F	
ne	Overs	Econ	1	

٦					
17.7		S/R	83	27.9	8
3	r 2nd XI	Overs	23	74.3	14
Addition to all lici	Best Strike Rate for 2nd XI	Name	Small, Shannon	Metherell, Adam	Taylor, Simon

1.57

경 국

Lines, Blake Taylor, Smon





Upwey

IX pu nent ntree Gully

Innings: All Innings	
Finals: Not Incl. Finals	
Comp: Seniors	
Season: 2006/2007	
Team: 2nd XI	

Game Statistics

2nd XI	I	Summary for 2nd XI	I	<u>.</u>	Results For 2nd	2nd
6		Bowling		Result	ī	
	17	Innings	ŧ	WIN		
	1	Delarations	1	SSOT		
	688.3	Overs	732.1	Totals	s	
		Maiders	173	ROL	I owest Score for 2	for 2
	88	Wickets	112	Croro		1 6
	2560	Runs	88	10/100	à	Rnd 4 vs
	3,72	Rurs / Over	2,88	in the second		2
	27.53	Rurs / Wicket	18.48	Hig	Highest Score for 21	for 2
	44.42	Balls / Wicket	39.22	Score		Obbo
	ន	Byes	*	10/347	Rnd 6	Rnd 6 vs Fer
	8	LegByes	71			
	89	Wides	99			
	8	NœBalls	R			
	308	Total Extras	184			

П		12	1	688.3	-	8	2560	3.72	27.53	44.42	R	8	89	8	208
Summary for 2nd XI	Batting	Innings	Dedarations	Overs	Maidens	Wickets	Rurs	Rurs / Over	Runs / Wicket	Balls / Wicket	Byes	LegByes	Wides	NoBalls	Total Extras







3rdXI

Finished Home & Away Season on top Beaten in Semi Final: Knoxfield 10/120 d Knox Gardens 10/110

A fantastic home and away season was had by the third eleven this year. Unfortunately one bad day with the bat is all it takes to end a season, we as a side have no one to blame for this we were just beaten by a better side on the day

The 3rd X1 was the Team to be in if you liked scoring runs. We had 1 Double Ton, 2 Tons & a Ninety plus 7 guys got 50's. We scored 2463 runs for the Season **averaging over 200 a game** which is WHY our disappointing 110 in a Final hurts so much. Taking wickets wasn't bad either with 5 guys getting 5 or more in an innings. We took 122 wickets for the Year average 10 per game and had 1621 scored against us for an average Team score of 135 per game.

The side was made up regularly of a nucleus of regulars and some really good youngsters and players of the future. Young guys like Monty, Bart & Daniel Hoggett, Matt Hutchins & Kurt all showed promise for the future and regularly trained hard on their game. Not so young but still young Guys like Daine, Crooky, Blake all did really well.

A Season highlight was Blake Lines braking the Club record with 8/35 most of them Bowled. This was a very special performance as was Simon Taylors double ton (213) and Braet Adams cameo with 172 at Llewellyn on the rollup mats.

Crazy's picture in the local paper saw him rise to stardom and he is still willing to sign autographs.

The season saw many highlights with both the bat and ball these included:

Round 2: Simon Taylor 213, Adam Metherall 51 **Round 3: Braet Adams 172,** Rhys Thomas 5/24

Round 4: Simon Taylor 5/46 Round 6: John Mills 5/57

Round 7: Greg Crooke 5/37, Rhys Thomas 70, Nathan Montague 76

Round 9: John Mills 68, Blake Lines 8/35 (Club Record)

Round 10: John Mills 112, Rob Cottle 90 Round 11: Daine Vernon 61, Rob Cottle 50

The Thirds should be looking forward to an other successful season next year, hopefully we can go a step further. I want to thank all of the Team and hope my Veterans, Dave Hancock, Webby, Millsy & Crazy can hang around a few more years.

Rhys Thomas



Innings: All Innir
Finals: Not Incl. Finals
Comp: Seniors
Season: 2006/2007
Team: 3rd XI

ng S

Player Statistics

			_				_		_		_		_				_		_		_		_		_				_
50E	<u>₽</u>	194	0	88	324	0	115	0	164	88	148	ន	282	15	315	174	8	42	Н	8	456	61	ω	83	67	132	4	221	
ć	3 %	194	0	333	324	0	115	0	164	88	148	ន	287	91	315	174	8	42	1	83	456	61	ω	291	67	132	4	221	
	RO	٠																,						1					
	Sф	-	-	-	-	-	1	-	-	-	-	-	-	-		-	-			-		-	-	-		-	-	-	
	Cat	1	-	3	1	-	9	-	9	m	2	m	2	2	9	2	1	ო		1	1	1		6	П	1	-	2	
	SWI				1								1		1				,		1			1	,				
1111	Bowl			1/0	5/37		0/4		1/1	4/7	2/0	2/13	8/35	1/2	2/2/	2/9	3/10	1/8	,	8/0	5/46	1/24	,	5/24	8/0	2/28		4/39	
Н	Surk Rate B			8	31.8	-	-		9	17.4	-	8	30.8	<u>12</u>	24	42	8	88		-	33.8	132 1		28.2	<u>-</u>	40.5	-	31.1 4	
Н	_			1			_		1		m							1.3		7	\vdash					6			
-	Rate	_	_	ij	1 2.5	_	4	'	_	2.7	9.3	2.6	6 2.1	2.3	3 2.8	7 3	7 2.1	Η̈́	<u> </u>	2.7	9 1.4	2.3	_	4 2.3	4	C)	_	5 2.6	
	Avg	'	'	6	13.1	'	'	'	П	7.8	'	ដ	10.86	72	11,33	20.67	10.67	ω	'	'	7.69	8	'	10.64	'	19.25	'	13.6	
	~	٠	•	8	362	•	4	٠	П	8	8	8	8	77	8	ଥ	83	ω	٠	ω	9	8		117	ω	77	•	136	
	3	•	-	4	8	•	•	•	П	S	٠	2	8	П	9	m	m	П	·	•	tt	П	'	11	·	4	•	9	
	Σ	٠		51	7			٠		2	П	ო	8	ß	9	9	ო	ო	١.		88	9	١.	11	١.	9		S	
	0			83	106	-	1		1	14.3	17	9	113	6	8	77	Ħ	9		ო	73.2	83		51.4	2	22		51.5	
	Avg	24.5	-	36.86	83	-	15.83	-	20.67	9	20.5	13	7	21	37.5	41.33		4	1	ដ	76.5	41	2.67	16.83	20.67	73	2	16.83	
=	Scre	172		8	*		88		8	*9	82	tt	<u>ئ</u>	덩	112	92	*	#	H	53	213	41	4	8	83		4	22	
L	300s/	-/1	- <i>-</i> -	2/-	- <i>-</i>	- <i>f</i> -	- <i>-</i> -	- <i>-</i> -	- <i>-</i> -	- <i>f</i> -	- <i>-</i> -	- <i>f</i> -	- <i>-</i> -	1/-	1/1	1/-	- <i>f</i> -	<u>+</u>	<i>÷</i>	- /-	-/1	- <i>-</i> -	- <i>f</i> -	1/-	<i>÷</i>	1/-	- <i>f</i> -	- <i>-</i>	
-	ж 1	189		228	2	-	8		124	9	123	Ω Ω	7	21	225	124	,	21	H	13	306	41	00	101	8	72	4	101	
	ON.	-		-	3	-	-	-	1	1	1		2	-	-	2	1	,						1	- ,	-	-	1	
	<u> </u>	2	-	7	S	-	9	-	7	2	7	1	m	1	9	2	1	m	H	1	4	1	m	7	m	9	2	7	
	9	2	ı	6	7	1	7	1	7	m	7	ī	7	П		7	п	D.	П	ī	4	ī	4	9	\vdash	Э	2	8	23
	Name	Adams, Braet	Bailey, Aaron	Cottle, Rob	Crook, Greg	George, Glenn	Hancock, David	Hancock, Mark	Hoggett, Bart	Hoggett, Daniel	Hutchins, Matt	Lepore, Ryan	Lines, Blake	Metherell, Adam	Mills, John	Montague, Nathan	Morello, Ben	Perryman, Luke	Sindair, J	Smith, Kurt	Taylor, Smon	Thatimakula, Sagar	Thomas, Dave		Thomas, Zane	Vernon, Dane	Watts, A	Webb, Peter	Total Players:



Finals: Not Incl. Finals Comp: Seniors Season: 2006/2007 Team: 3rd XI

Innings: All Innings

1st Innings 1st Irmings 1st Innings Innings

Opponent

Round

Player Not Out

Taylor, Smon

Adams, Braet

1st Irmings Upper FTG Aura Vale Footballers Belgrave Belgrave

 \Box 디

Taylor, Simon

Cottle, Rob

m N

1st Innings

1st Innings

Monbulk

ω 9 4 4

Montague, Nathan Thatimakula, Sagar

Hoggett, Bart

Vernon, Dane Thomas, Rhys Lepore, Ryan

8 88

> 86 12.29 15.14 19,83 4,

9

8 4

8 6

1st Irmings

Bldon Park

1st Innings

1st Irmings

Lysterfield Lysterfield

σ

Hoggett, Daniel

Crook, Greg

Hoggett, Bart

Hutchins, Matt

Hoggett, Bart Lines, Blake

ala

8

1st Innings

Knoxfield

Partnership Statistics

Partnerships for 3rd XI

Best Partnership

Player Out

Thomas, Zane Taylor, Simon

Best P'Ship 131 В

27.12

Vicket

69

172 86.44

Hancock, David

Mills, John

88.08 89 83

88

2 m 4

S

10.83 25.33

m

88

Я

Montague, Nathan Perryman, Luke

Webb, Peter Watts, A

Innings: All Inni
Finals: Not Incl. Finals
Comp: Seniors
Season: 2006/2007
Team: 3rd XI

Spuin

Batting Statistics

Best Performances for 3rd XI Scores for 3rd XI Score # 9%	Scores for 3rd XI	ores for 3rd XI	_	%		I	Dismissals for 3rd XI	for 3rd XJ	<mark>%</mark>
213 Rnd 2 vs Belgrave Bucks 8 9.09	Ducks 8	8		9.03	Ф.	_	Not Out	13	14.8
Rnd 3 vs Aura Vale 0*-9 28 31.82	0*-9	88		31.8	22		Caught	88	43.2
Rnd 10 vs Upper FTG 10 - 19 22 25	10 - 19 22	2		83			Bowled	138	20.5
Rnd 10 vs Upper FTG 20 - 29 8 9.09	8 8 8	8		9.03		4	Run Out	9	6.8
Rnd 8 vs Monbulk 30 - 39 8 9.09	8 65-06	8		9.09			ВW	3	3.4
Rnd 8 vs Monbulk 40 - 49 4.55	40 - 49 4	4		4.35		エ	Hit Wicket	-	-
Rnd 9 vs Knoxfield 50 - 59 2 2.27	50 - 59 2	2		2.27		5	Stumped	П	1.1
Rnd 11 vs Footballers 60 - 69 2.27	60-69 2	2		2.27		gen	Caught Behind	ß	5.7
Rnd 2 vs Belgrave 70 - 79 2.27	70 - 79 2	2		2.27		(aud	Caught & Bowled	4	4.5
Rnd 11 vs Footballers 80 - 89	- 68-08						Unknown	•	
Most Purse for 3rd XI 1.14	1	1	1 1,14	1.14			Totals	88	
Runs Ava 100 - 109	100 - 109	•				Avab	Ava by Batting Position for 3rd XI	sition for	3rd XI
76.5	110 - 129 1	1	1 1.14	1.14		Pos.	Runs	Outs	Avg
36.86 130 149 .	130 - 149 -		1			1	86	0	33.11
1	150+ 2	2 =====================================	+	2.27		2	369	6	4
Best Avorfor 3rd XI	-	-	88		_	m	98	6	32,89
Most Ducks for 3rd XI		Most Ducks for 3rd XI	s for 3rd XI			4	201	6	22.33
	Name		Ducks	Ducks		2	274	00	34.25
+	<u> </u>	Crook, Greg 1	п	1		9	197	7	28.14
+	 	Hancodk, David 1	id 1	П		7	156		19.5
-	 	Hoggett, Bart 1	t 1		Г	ω	19	r.	12.2
Hoggett, Daniel 1	Hoggett, Darriel 1	Hoggett, Darriel 1	11	П	П	6	8	9	10.83
					_				





Bowling Statistics

Most Wicker

ts for	ts for 3rd XI		Wicket Haul	Wicket Hauls for 3rd XI
	Wickets	Avg	Haul	*
	\overline{z}	10,86	1	21
	Œ	13.1	2	8
	13	7.69	ღ	6
			4	9
Avgt	Avg for 3rd XI		- 1	,
	Wickets	Ava	ιn	4
	53	7.69	9	'
	F	10.64	7	, 1
	1	1000	α	-
	81	98.01		4
			0	
Rate	Rate for 3rd XI		₽	
	Outono	Eron	3	

Taylor, Simon

Rnd 5 vs Mountain Gate Rnd 5 vs Mountain Gate

\$|\$

Taylor, Smon

Lines, Blake

7

Hoggett, Daniel

Rnd 6 vs Eildon Park Rnd 6 vs Eildon Park

Rnd 4 vs Lysterfield

及 各

Taylor, Simon

2(2)

Mills, John

2(3)

900k, 9189

Rnd 8 vs Manbulk

Rnd 3 vs Aura Vale

Rnd 9 vs Knoxfield

8 27 24 38

Lines, Blake

Thomas, Rhys

Opponent

Best Performances for 3rd XI

Lines, Blake Crook, Greg

Name

						_									
	Ava	7.69	10.64	10.86			Econ	1.13	1.37	2.12		S/R	0	17.4	72
IX p.e. a	Wickets	tt	11	83	15 7 7 7	U SINVI	Overs	æ	73.2	113	r 3rd XI	Overs	7.7	14.3	24
 Best Bowling Avg for 3rd XI	Name	Taylor, Smon	Thomas, Rhys	Lines, Blake	A de Constant of the Constant	Dest Ethiniiiy Kale in Stu Al	Name	Cottle, Rob	Taylor, Simon	Lines, Blake	Best Strike Rate for 3rd XI	Name	Hutchins, Matt	Hoggett, Daniel	Mills, John

Rnd 10 vs Upper FTG

Rnd 6 vs Eildon Park

믦

Crook, Greg Marello, Ben Thomas, Rhys

Taylor, Simon

Crook, Greg Crook, Greg Lines, Blake

Rnd 8 vs Monbulk

Rnd 2 vs Belgrave Rnd 2 vs Belgrave Rnd 3 vs Aura Vale

3/41

Rnd 2 vs Belgrave

Rnd 10 vs Upper FTG

8

Webb, Peter Webb, Peter

444

Rnd 4 vs Lysterfield





Innings: All Innings Finals: Not Incl. Finals Comp: Seniors Season: 2006/2007 Team: 3rd XI

Game Statistics

|--|

Lowest Score for 3rd XI	Opponent	Rnd 6 vs Eildon Park	Highest Score for 3rd XI	Opponent	Rnd 2 vs Belgrave
Lo	Score	10/123	Hig	Score	9/424
$\overline{}$	$\overline{}$	$\overline{}$	_	$\overline{}$	T

				_											
		13	1	595.2	157	108	1428	2.4	13,22	33.07	88	15	88	8	89
Summary for 3rd XI	Bowling	Inrings	Delarations	Overs	Maidens	Wickets	Rurs	Rurs / Over	Runs / Wicket	Balls / Wicket	Byes	LegByes	wdes	NcBalls	Total Extras

I		6	1	563.5		К	288	4.05	30.43	45.11	91	51	71	89	278
Summary for 3rd XI	Batting	Innings	Dedarations	Overs	Maidens	Wickets	Runs	Rurs / Over	Rurs / Wicket	Balls / Wicket	Вуес	LegByes	Wides	NoBalls	Total Extras







4th XI

It was the best of times, it was the worst of times. The best being the many glorious victories throughout the season, and worst being the seven game losing streak, which included three scores under 100 (but also three games within 11 runs), and ultimately dumped a load all over our finals aspirations. However, as the bottom grade team at KGCC, making and winning finals is not the only measure of success for the 4th XI. Many would consider finding and nurturing new and young talent equally important, and in this regards, the Fighting Gerbils (I'm captain, I can name the team!) proved much more successful.

Juniors such as Kurt "The Pout" Smith and Daniel "Better Laugh at the Captain's Jokes More" Hoggett gave strong performances throughout the year with the ball, with figures like 5/15 for Pout and 5/16 for Chuckles. Kurt also showed promise with the bat, when he could muster the enthusiasm to walk to the middle...Daniel not so much. Indeed, their efforts were only marred by their tragic and rare condition, which required them to apparently share the one fragile heart – if one was playing, it was almost guaranteed that the other one would not have the heart to play. Missing those crucial games, Chuckles only narrowly missed out on the bowling averages for team, beaten by a humble but freakin' brilliant cricketer. Now THAT'S funny! Doctors are hopeful of finding a cure during the football season.

Other strong future prospects emerged with Ash "Soft Metal" Hawkes, who gave every indication of becoming an excellent pace bowler, and a pleasure to captain as well, alongside Rob "Didn't play enough games to get a nickname" Howe, who demonstrated uncanny timing for one so young, and could become an exceptional batsmen in future.

Newcomers to the club also impressed, with Jason "Can't Bat In Front Of His Girlfriend" Sinclair rising to the 3rd XI on the back of some exciting batting, while his partner in crime Luke "Pervo" Pervis (what kind of nickname is that??) proved a handy left arm bowler and a freakish fieldsman.

And the old hands didn't disappoint either. Steve "Old Man" McKinnon worked on some of the gaps in his shot armament, and was rewarded with a number of 50's trough the season, earning him the 4th XI batting average. Steve "I Hit A Six!!!" Agius also improved, becoming a solid middle order batsmen. And even vice-captain Zane "[nickname censored for PG rating]" Thomas continued to find new talents, with crucial wickets, some impressive innings and even one throw all the way from the boundary (sure it was on half a dry postage stamp, but it still counts!). Perhaps more importantly, [censored] proved to be a more than handy wicketkeeper with his twinkle toes and excellent glove work, and may put pressure on the club's other keepers.

Ultimately, even these performances were not quite good enough to make finals, but a relatively good time was more or less had by some, and the enchanted treasure was returned to the pixy kingdom....wait, wrong story. Anywhoo, the 4th's rock, just slightly less than four other B2 teams. Thanks for a good season guys, especially putting up with my appalling attempts at humour (except you Chuckles....work on that!).

Mark Hancock





S
.≚
_
S
Ξ
Ö
تد
Ö
Ψ.
ō
>
Ó
$\overline{}$

Comp: Seniors

Season: 2006/2007

Team: 4th XI

Innings: All Innings

Finals: Not Incl. Finals

									_				$\overline{}$	_	$\overline{}$		$\overline{}$		$\overline{}$		$\overline{}$		$\overline{}$			_	_	_	_	_			_		$\overline{}$	$\overline{}$
	₽ 10	117	17	4	2	100	8	2	61	0	33	88	ო	ជ	깒	8	218	83	4	Я	2	14	0	216	84	8	0	173	8	덦	238	Я	8	229	8	ä
	88	105	15	4	2	8	98	2	R	0	8	344	ო	臼	4	165	196	8	4	ន	2	tt	0	194	220	띥	0	156	59	8	214	83	22	233	8	187
	8					-			,		2	2		,		,									1				н		1	,	,	-		
	æg.					-			,				,	,		,																	,	-	$ \cdot $	
	Cat	П				-					-	2							2					1	1			-	ᄀ		-	2		-		
	SWI					-			,		-						н										-				-			1		
	Best	1/22	1/35	0/18	0/30	4/13	2/33	-	1/35			3/25		1/24	2/14	2%	5/16		2/27	1/21	0/34			2/15	0/0	1/16	0/8	0/6	3/30	3/34	1/23	2/34		5/15	1/17	1/11
	Strk Bate B	8	8) -	7.5	: (E	-	8		-	31	,			ᅜ			8		,		,	138	-	 8	-	-	31.5	<u> </u>	_	₩ 7	-	2.1	Н	
	Econ S Rate R	3.4	4	8.7	3.8	2.6 7	3.9	-	4.4	_	_	3.9					3.5	_	H	3.8	4.3		<u> </u>	4.5	3	2.3	2.7	9	4.7 3	4.3		5.2	_	4 2	2.1	
		Н		00	3						_	_				_					4		_		_		2	_		4					Ш	
3	Avg	发	83	'	_	3.25	19,33	-	88	'	-	30.35		8	\vdash	8.5	12.25	_	\vdash	22	'	'	<u>'</u>	13.5	•	33		_	24.62	_	3 20.27	8	_	. 14.69	П	8,33
	~	8	83	8	8	13	8	-	88	'	-	468	'	83	Ä	7	196	•	เม	Ä	육	'	'	22	6	33	ω	9	~	8		20	'	191	17	9
	3	П	ı	'	'	4	n	•	Н	'	'	8	'	Н	4	2	29	'	\vdash	2	'	'	'	2	-1	Н	'	1	<u>Ω</u>	1	11	2	'	13	П	m
į	Σ	-	1	10	-	1	5 2	-	<u>'</u>	_	-	9 11	'	'	\vdash	2	\vdash		\vdash	5	'	'	<u> </u>	1	_	.5	_	-	-	1	2 2	1	<u>'</u>	5 8	2	<u>'</u>
	<u>-</u>	9	ω	4.5	8	2	15	-	ω	'	- 9	3 119	'		#	3 17	ıн	'		8	ω		'	9	Н	16	m		Ψ	ω	_	Ħ		47.5	ω	
	Avg	17	2	4	•	-	•	2	8	'	13.5	6.83	Н	1.5	'	8	4	8	4.6	9	2	14	'	8	19.57	17	•	28.83	33	•	21.6	П	26.67	18.8	8	19.78
	Ξÿ	<i>\$</i> 2	2	*	å	*8	•	2	8	٠	8	8	7	7	*	*8	*:	83	*	*0	7	14	*	*8	47	8	٠	*8	ᄗ	*	*#		*8	8	ន	8
	50s/ 100s	-f-	-}-	-}-	- <i>-</i> }-	1/-	-f-		+-	<i>-</i> -	-/-	-}-	4-	+	+	☆	+		+		<i>-</i> -	<i>-</i> -	+	4-	- <i>-</i> -	-}-	- [-	1/-	4	1/-	-/-	+	1/-	+-	+	+
	~	102	2	4	2	20	-	2	4		23	88	m	m	4	163	88	83	14	9	2	14		186	274	42		173	88	덩	108	1	8	22	83	178
	2	4	-	1	1	1	-	-	,		-	1	П	,	2	н	н	1	н	1	-		н	ю	-			2	П	1	2		1	-		
	I	9	1	2	1	1	2	1	1	1	2	tt	4	7	7	4	ω	2	4	2	П	1	н	S	14	2	1	8	11	ı	7	П	4	2	П	0
	9	Ħ	2	2	1	1	2	1	н	П	2	97	ß	7	ო	4	0	2	4	4	н	П	Н	9	14	2	П	ω	2	П	8	ß	4	7	П	0
	Name	Agius, Steve	Aiello, Micheal	Arbuckle, Steve	Bailey, Aaron	Cottle, Rob	Crook, Greg	Dardevic, David	Gregory, Joshua	Gregory, Mitchell	Hancock, David	Hancock, Mark	Hancock, Natasha	Hawkes, Andrew	Hawkes, Ashley	Hoggett, Bart	Hoggett, Darriel	Howes, Robert	Hutchins, Matt	Hutchins, Micheal	Lines, Blake	Maestri, Glenn	McInerney, Scott	McKinnon, Daniel	MdKinnon, Steve	Metherell, Adam	Mills, John	Milne, Alan	Milne, Jack	Montague, Nathan	Perryman, Luke	Pervis, Lucas	Sindair, J	Smith, Kurt	Taylor, Simon	Thomas, Dave





179

191 82 0

Ж

R 8

8

3/19

20,3

4

13.25

B

ლ ლ

14.5 8

174

9

Ж R

4

Total Players:

Withers, Drew Wilson, Scott

B

2/2

8

ω (۳

8

R m

8

88

94.9

δ. 5

8.45

贸

8

17,63

*5 8 8 Ж 7

141

Thomas, Zane

Watts, A

Webb, Peter Wild, Barry

0

ä

Season: 2006/2007	Comp: Seniors	Finals: Not Incl. Finals

Innings: All Innings

Dismissals for 4th XI

Batting Statistics

Rnd 12 vs

Rnd 10 \
Rnd 10 \
Rnd 2 vs
Rnd 2 vs
Rnd 15 vs
Rnd 15 vs

8 8 8 8

Montague, Nathan

Sindair, 3 Webb, Peter Cottle, Rob

Best Performances for 4th

ഷ് * *

s Eildon Park s Bayswater s Eildon Park	Score Ducks 0*-9 10-19 20-29 30-39 40-49	* * * * * * * * * * * * * * * * * * *	% 14.46 42.77 13.86 12.05	
	Ducks 0*-9 00-19 00-29 00-39	¥ 1 8 8 2 9 0 0 0 0 0 0 0 0 0 0 0 0 0 0 0 0 0 0	14.46 42.77 13.86 12.05 7.23	
	0*.9 10.19 20.29 20.39 40.49	71 83 82 12 6	42.77 13.86 12.05	
	00 - 19 20 - 29 20 - 39 30 - 49	888	13.86	
	20 - 29 20 - 39 20 - 49	8 23 9	12.05	
<u></u>	30 - 39 10 - 49	121 0	8	
	10 - 49	9	3	
			3,61	
	8-28	9	6.02	
Ferntree Gully 6	69 - 09			
s Eildon Park	70 - 79			
Johnson Park 8	68 - 89			
Ferntræ Gully 9	90 - 99			
s Eildon Park 10	100 - 109			Ğ
vs The Basin 11	110 - 129			ď
Johnson Park 13	130 - 149			
Johnson Park	150+			
rs Eildon Park T	Totals	166		
	Most Ducks for 4th XI	for 4th X	I	Ľ
Ava	Name		Durks	

Rnd 18 v

* | * | * 8 | & | &

McKinnon, Daniel

McKinnon, Daniel

Hoggett, Bart

Rnd 2 vs Rnd 18 v Rnd 7 vs Rnd 15 vs

	1		7		<u>.</u>						Γ								0 0 + 6		0,0,0,0,0			
%	21.1	8	21.7	4.2	7.2	0.6	9.0	m	3.6	'			4th XI	Awg Awg	Awg 15.5	Avg 15.5 23.59	Avg Avg 15.5 23.59 15.33	4wg 15.55 15.35 23.55 32.55	Hth XI Avg 15.5 23.59 15.33 32.54 21.77	Avg Avg 25.59 25.54 22.77 21.73 11.43	4 Avg Avg 15.5 25.5 25.5 25.5 25.5 25.5 25.5 25.5	hth x1 Avg 15.5 15.5 15.3 22.54 22.77 22.77 22.77 21.77 21.73 21.73 21.73	4 Avg	Awg 15.5 23.5 23.5 22.7 7.7 21.7 3.8 2.5 4.8 7.8 2.5 4.8 2.5 4.8 2.5 4.8 2.5 4.8 2.5 4.8 2.5 4.8 2.5 5.5 4.8 2.5 5.5 5.5 5.5 5.5 5.5 5.5 5.5 5.5 5.5
#	88	8	8	7	17	н	П	ഗ	9		17.7									_				
												1	ositio	osition Outs	Out Out	osition 18 17	0011100 13 13 14 15 15 15 15 15 15 15	0sition 17 15 13	0sition 13 13 13 13 13	00t	Out Out	00110 112 113 114 114 115 116 116 116 116 116 116 116 116 116	001100 120 131 131 131 141 141 190	001100
How Out	Not Out	Caught	Bowled	Run Out	₩a	Hit Wicket	Stumped	Jaught Behind	Caught & Bowled	Unknown	Totals		, Batting Position for											
Ĭ	~)		. W		ゴ	S	Cau	Caud	n			Avg by	Avg by Pos.	Avg by Pos.	Avg by 1	Avg by	Avg by Pos. 2 3 4	Avg by Pos. 1 2 3 3 4 4 5 5 5	Avg by Pos. 1 2 3 3 4 4 4 5 5 5 6	Avg by Pos. 1 2 3 3 4 4 4 5 5 5 5 7 7	Awg by 1 1 2 2 3 3 4 4 4 5 5 5 6 6 6 8 8	Awg by Pos. 1 2 3 3 4 4 5 5 5 6 6 6 9 9 9	Avg by 1 1 2 2 3 3 4 4 4 6 6 6 6 9 9 9 10 10



Team: 4th XI

Rnd 12 vs

4

McKinnon, Daniel

Perryman, Luke

Rnd 10 v

Most Runs for 4th XI

Rnd 10 v

4

MdKinnon, Steve Gregory, Joshua

Milne, Alan

47*

8

Thomas, Zane Thomas, Zane

Milne, Alan

Rnd 11 Rnd 7 vs

名 6

Hoggett, Bart

Innings: All Inning:
Finals: Not Incl. Finals
Comp: Seniors
Season: 2006/2007
Team: 4th XI

Bowling Statistics

owning statistics

	Best Periormances for 4th XI	MOST WICKETS TOF 4Th
Runs Opp	Opponent	Name
5/15 Rnd 12 vs]	Rnd 12 vs Johnson Park	Hanoodk, Mark
5/16 Rnd 4 vs	Rnd 4 vs Rowville	Hoggett, Daniel
4/6 Rnd 17	Rnd 17 vs Rowville	Milne, Jack
4/13 Rnd 2 vs F	Rnd 2 vs Ferntree Gully	Best Browling Avg for 4
4/23 Rnd 17	Rnd 17 vs Rowville	Namo
3/19 Rnd 14 vs	Rnd 14 vs Bayswater	Honett, Dariel
3/20 Rnd 10 vs	Rnd 10 vs Eildon Park	Onith Kurt
3/25 Rnd 14 vs Bayswater	Bayswater	Derman Like
3/28 Rnd 6 vs (Rnd 6 vs Upper FTG	
3/28 Rnd 8 vs Ferntree Gully	rntree Gully	Best Economy Rate for 4
	Rnd 3 vs The Basin	Name
		Metherell. Adam
5,50 NIU9 13	NIU 9 VS DAYSWAUEL	1 1 1 1 1 1 1 1 1 1 1 1 1 1 1 1 1 1 1 1

	Wicket Hauls for 4th XI	s for 4th XI
Avg	Hanl	*
20.35	1	88
12.25	2	21
24.62	Э	7
	4	3
Qou	5	2
12.25	9	-
14 60	7	-
37.27	8	-
ì	6	
	9	, 1

24.62		Avn	12.25	14.69	20.27		Econ	2.31	3.25	3,5		S/R	20.3	21	23.1
13	or 4th XI	Wirkets	91	13	11	for 4th XI	Overs	16	16	88	r 4th XI	Overs	13.3	95	47.5
 Milne, Jack	Best Bowling Ava for 4th XI	Name	Hoggett, Daniel	Smith, Kurt	Perryman, Luke	Best Economy Rate for 4th XI	Name	Metherell, Adam	Hutchins, Matt	Hoggett, Dariel	Best Strike Rate for 4th XI	Name	webb, Peter	Hoggett, Daniel	Smith, Kurt





Innings: A∥	
Finals: Not Incl. Finals	
Comp: Seniors	
Season: 2006/2007	
Team: 4th XI	

I Innings

	Result	Result	city.
S	I		Q.
Game Statistics	Summary for 4th XI	Bowling	Inning

	Results For 4th XI	
Result	t Count	ınt
Win		9
SSOT		9
Totals		18
Lov	Lowest Score for 4th XI	
Score	quauoddo	
8/31	Rnd 3 vs The Basin	asin
Hig	Highest Score for 4th XI	
Score	opponent Opponent	
6/228	Rnd 10 vs Eildon Park	ı Park

Summary for 4th XI	п	Summary for 4th XI	п
Batting		Bowling	
Innings	18	Inrings	Ţ
Dedarations	-	Delarations	
Overs	629.5	Overs	8
Maiders		Maiders	9
Wickets	131	Wickets	31
Rurs	2549	Rurs	82
Rurs / Over	4.05	Rurs / Over	4,
Runs / Wicket	19.46	Rurs / Wicket	8
Balls / Wicket	28:82	Balls / Wicket	8
Byes	74	Byes	8
LegByes	45	LegByes	2
wdes	130	Wides	झ
NoBalls	69	NoBalls	15
Total Extras	318	Total Extras	41

8 8 8





For all your major printing needs contact AIW Printing.



9546 1544 info@aiwprinting.com.au

For all the best memorabilia visit the specialists

Memorabilia Magic

Thank you for supporting Knox Gardens Cricket Club

> Call Michael Burke on 9758 6255

BEETLE BRANDING BLACKBURN

For all your shirts, caps or promo gear

Call Dean on 9878 5511

Preferred clothing supplier for Knox Gardens Cricket Club No BBQ is complete without

BOOCOCK MEATS

225 STUD RD WANTIRNA

Call Wally on 9801 2762







U/17 1's Season Review

This season saw the nucleus of last years side move from Bottom age with the HANDY additions of Josh Philips, Troy McGown and Simon Grasser & Bondy J. As the club was able to field 2 x U17 teams, a rotation policy was put into place at the start of the Season that allowed players from the second side to play in the first side. Many thanks to Mitch Donald, Russell Bond, Greg Papanicolou and Scott Wilson who played games in both sided. As a group our 22 x U/17's trained together and the Team spirit and improvement in many of the younger players was really evident. This years captain was **Jarrod Butcher** and the vice captain was **Josh "Boof" Gregory**.

The season was most successful with the side finishing on TOP of the ladder after the home & away Season and only losing 1 game against Knoxfield in round 6 which is our mandatory pre-Xmas "wake-up". A good sign for the side was there were some games where we were in trouble, yet different players in the side were able to put in a performance that enabled us to win. 5 of the U/17 players were also regular players in the KGCC Senior first and second elevens and 2 also played 1sts at Wantirna Sth this year. All pointing to the club having a bright future with many of these U/17 players.

Highlights:

Round 1 v The Basin, Josh Gregory 51, Troy McGown 53.

Round 2 v Monbulk: Wayne McInerney got us home when in trouble and in the rain.

Round 3 v Johnson Park Simon Grasser 3/18, Josh Phillips 39.

Round 4 v Rowville Jarrod Butcher 76, Josh Philips 59, T McGown 3/31.

Round 5 v UFTG Simon Grasser 5/7 & 51, Josh Gregory 37, Josh Philips 41.

Round 6 v Knoxfield Wayne McInerney 61, Josh Philips 32.

Round 7 v Upwey Wayne McInerney 51, Troy McGown 52, Jarrod Butcher 42.

Round 8 v Eildon Park Josh Philips 74, Simon Grasser 31, Jarrod Butcher 3/37.

Round 9 v Lysterfield Josh Philips 3/25 Simon Grasser 31, Jarrod Butcher 46, Josh Philips 43.

Round 10 v Monbulk Troy McGown 53, Wayne McInerney 54, Jarrod Butcher 5/24.

The Finals:

As we finished on top of the ladder, we hosted a home semi final against JohnsonPark. We one the toss and elected to bat. JohnsonParkbowled accurately and we did not look like getting a big score, but after some patient batting by Wayne McInerney (48)and Josh Phillips(29) which got our score to 5/117, Josh Gregory (48)and Simon Grasser(27) shared in a 77 run partnership that saw us score 7/202. JohnsonParkstarted well in the run chase, but some quick wickets and tight bowling saw them in trouble at 4/65. Except for a brief flurry of runs after the drink break, we were always in control and had them all out for 155. Boof got 4 in an inspirational performance.

A FLAG - Was ours!

In the grand final we played at home against our old enemy Eildon Park and turned the tables on them after the defeat they inflicted on us last year in the semi final. In fact we smashed them.





Bowling 1st we had the 9/49 before being all out for 78. The Bowling honours were shared all round with Matt Young kick starting us early for 2 wkts ,then multiple wkts to Josh Gregory, Butch, Simmo & Josh Philips. At stumps on Day 1 we were 1/20 losing Macca early. On Day 2 Troy McGown anchored us home with a great knock from 1st Ball to last ..and Simmo helped him before Butch strode to the crease to help get the Final few runs with Troy.

In the end everybody did something to contribute to the **WIN**. It was a fitting end to a Year that we dedicated to our Captain and celebrated all that had drawn us together for a YEAR to remember **forever** !!!!

Awards:

Jarrod Butcher got the most wickets with 17 followed by Simon Grasser with 16. Josh Phillips got the most runs with 312 followed by Wayne McInerney with 278. Wayne also had 8 catches and 10 stumpings in an outstanding performance as a wicket keeper. Josh Phillips won the batting average with 52. The bowling average was won by Simon Grasser with 12.06.

Coach's award went to Matt Bleach 2nd Coaches award went to Josh Gregory

Thank you

As a coach I can't do everything and without the help of Ray McInerney & Ray Philips the boys would not have achieved everything they have so smoothly. I also appreciate the support from many of the Mums who are regularly on the terrace cheering on their boys ...!

Well done everybody.

Bill Leane (Coach) Ray McInerney (Team Manager)





006/2007 Comp: Juniors Finals: Not Incl. Finals	Player Statistics
Season: 2006/2007	

Team: U/17-1

Innings: All Innings

-	-	-			ľ													ľ	ľ		
_	9	н	_Q	~	30s/ 100s	Œ £	Avg	0	Σ	3	~	Avg	Econ Rate	Strk Rate	Best Bowl	SWI	Cat	æ	8	8 %	₽ 10
	9	4	m		4-	*0		8		ო	8	81	93	8	2/17	,	,			0	ĸ
ı	H	,	·	,	-/-				,	,	,	,		,	,	,	~	,	,	0	9
	6	6		83	1/-	92	8.11	æ	17	17	88	13.53	2.9	27.5	5/24	1	m	,	,	0	450
	4	2		m	-/-	2	1.5	2		1	9	8	2	12	1/2	-	2			0	88
	9	6	m	4	-/-	9	6.83	15.3		2	6	8,5	3,7	46.5	2/8		2			0	88
	9	6	2	144	1/-	21	20.57	70.2	23	97	193	12.06	2.8	26.4	2/12	1	п			0	93
	9	6	1	159	1/-	51*	19,88	24.3	4	n	83	27.33	3.4	49	2/8		9			0	224
	6	2	1	88	-/-	19	8.75	Œ	4	3	2	21,33	3.2	8	2/0	-	ო		1	0	8
	9	9	4	240	3/-	* 83	8	22	ω	6	178	19.78	3,3	Я	3/31	-	9		,	0	380
	01	9	3	278	3/-	09	39,71	4	-	1	12	12	Э	74	1/12	-	8	9		0	378
	4	3	2	4	-/-	5*	4	9	1	1	83	R	3,8	8	1/4	-	1			0	24
	91	6	3	312	2/-	74*	83	æ	9	9	113	18,83	3.2	8	3/22	-	1			0	387
	4	3	-	8	-/-	14	6.67	-	-	-	-	-	-	-	-	-	-		-	0	8
	9	2	1	В	- <i>f</i> -	13	6.25	71	17	11	83	19	2.9	38.7	2/10	-	1		ı	0	170
	41																				





Awg 62.67 23:25 33.22 10.67

1 for U/17-1

83

37.14

7,67

13,75

4.5

Innings: All Innings	
Finals: Not Incl. Finals	
Comp: Juniors	
Season: 2006/2007	

Batting Statistics

13	<u> </u>												8	Į	g (c) a	ı
Diemiceale for 117	How Out	Not Out	Caught	Bowled	Run Out	ВW	Hit Wicket	Stumped	Caught Behind	Caught & Bowled	Unknown	Totals	Avo hv Batting Position	O Guna		186	
	Ī				Œ.		ゴ	S	Cau	Caud	n 		Avahv	Duc	-	, ,	1
	%	8.05	42.53	18.39	8.05	5,73	4.6	9.2	1.15	2.3			-				
Grores for 11/17-1	#	7	33	97	7	ß	4	8	1	2	•	-	-				8
Crorec fo	Score	Ducks	6-*0	10 - 19	20 - 29	30-39	40 - 49	50 - 59	69 - 09	70 - 79	80-89	66 - 06	100 - 109	110 - 129	130 - 149	150+	Totale
Bost Borformanros for 11/17-1	Opponent	Rnd 4 vs Rowville	Rnd 8 vs Eildon Park	Rnd 6 vs Knoxfield	Rnd 4 vs Rowville	Rnd 10 vs Morbulk	Rnd 1 vs The Basin	Rnd 10 vs Morbulk	Rnd 7 vs Upwey	Rnd 5 vs Upper FTG	Rnd 1 vs The Basin	Rnd 7 vs Upwey	Rnd 9 vs Lysterfield	Rnd 9 vs Lysterfield	Rnd 7 vs Upwey	Rnd 5 vs Upper FTG	
manco	Runs	92	74*	99	66	*22	*85	*85	*25	*15	*15	*15	94	43	42	41*	
Roct Dorfo	Name	Butcher, Jarrod	Phillips, Josh	McInemey, Wayne	Phillips, Josh	McInemey, Wayne	McGown, Troy	McGown, Troy	McGown, Troy	Grasser, Simon	Gregary, Joshua	Mdnerney, Wayne	Butcher, Jarrod	Phillips, Josh	Butcher, Jarrod	Phillips, Josh	

42.5 17.2

ଷ୍ଟ 컶 4.6 4.6

4

2,3

23

Ň

26.4

Ŧ.	Ducks	1	1	1	1	1	1	1
Most Ducks for U/17-1	Name	Bleach, Matthew	Butcher, Jarrod	Grasser, Simon	Gregary, Joshua	McInerney, Wayne	Phillips, Josh	Young, Matthew

39.71

McInerney, Wayne McGown, Troy

Phillips, Josh

8

R

312 88

Most Runs for U/17-1

Avg

Runs

Best Avg for U/17-1

B

8

윊뚕윊

McInerney, Wayne

McGown, Troy

Phillips, Josh

Name

Scores for U/17-1	r U/17-1			Dismissals
Score	#	%	Ξ	How Out
Ducks		8.05	_	Not Out
0*-9	37	42.53		Caught
10 - 19	91	18.39		Bowled
20 - 29	7	9.02	Œ.	Run Out
30 - 39	5	5.73		ВW
40 - 49	4	4.6	Ī	Hit Wicket
50 - 59	8	9.2	S	Stumped
69 - 09	1	1.15	Cau	Caught Behind
70 - 79	2	2.3	Caud	Caught & Bowleo
80 - 89				Unknown
90 - 99				Totals
100 - 109			Availa	Ratting D
110 - 129		,	Doc	Dime
130 - 149			- 5	376
150+			1 (9 0
Totals	87		4 C	8 8
Most Ducks for U/17-1	for U/17-	Ţ.	4	8
Name		Ducks	Ŋ	98
Bleach, Matthew	ew.	1	9	119
Butcher, Jarrod	od	1	7	8
Grasser, Simon	on.	1	8	B
Gregary, Joshua	ua ua	1	6	138
McInerney, Wayne	yne	1	10	89



Team: U/17-1

iuuu Y :sbujuu
Finals: Not Incl. Finals
Comp: Juniors
Season: 2006/2007
Team: U/17-1

Bowling Statistics

Best Pe	rforma	Best Performances for U/17-1	
Name	Runs	Opponent	
Grasser, Simon	2/5	Rnd 5 vs Upper FTG	Butt
Butcher, Jarrod	5/24	Rnd 10 vs Morbulk	Gra
Grasser, Simon	3/18	Rnd 3 vs Johnson Park	Your
Phillips, Josh	92/E	Rnd 9 vs Lysterfield	
McGown, Troy	16/6	Rnd 4 vs Rowville	
Butcher, Jarrod	<i>1</i> E/E	Rnd 8 vs Eildon Park	وري
			, ,

Most Wickets for U/17-1	U/17-1		Wicket Hauls	(0
Name	Wickets	Avg	Hanl	
Butcher, Jarrod	17	13.53	1	
Grasser, Simon	16	12,06	2	
Young, Matthew	11	19	ო	
Best Bowling Ava for U/17-1	r U/17-1		4	
ameN	Wirkete	Avn	S	
Grace Ginon	16	12.06	9	
Defice James	2 2	12 52	7	
Poillirs Josh	à c	2000	ω	
1000 (04		200	6	
Best Economy Rate for U/17-1	or 11/17-1		ç	

Best Economy Rate for U/17-1	or U/17-1	
Name	Overs	Econ
Grasser, Simon	8'69	2.77
Young, Matthew	1.7	2.94
Butcher, Jarrod	82	2.95
Best Strike Rate for U/17-1	· U/17-1	
Name	Overs	S/R
Grasser, Simon	8'69	26.4
Butcher, Jarrod	82	27.5
Thillips Joch	ų	ų

	Wicket Hauls for U/17-1	s for U/17-1
Avg	Hanl	*
13.53	1	22
12.06	2	12
19	ო	4
	4	-
Avn	5	2
12.06	9	-
12.53	7	-
2002	ω	-
	6	
	₽	

	\	7
1		



Innings: All Innings Finals: Not Incl. Finals Comp: Juniors Season: 2006/2007 Team: U/17-1

Game Statistics

| Results For U/17-1 |
| Result | Count |
| Win 9 |
| - Loss | 10 |
| 400.2 | Totals | 10 |
| 67 | Lowest Score for II/17-1

Score	Opponent
Score	Opponent
10/145	Rnd 3 vs Johnson Park
Highest Score for U/17-1	
Score	Opponent
10/205	Rnd 4 vs Rowville

3.29 8.29

8

15.7

-				•											
Summary for U/17-	Summary for U/17-1 Bowling	Innings	Delarations	Overs	Maidens	Wickets	Runs	Runs / Over	Runs / Wicket	Balls / Wicket	Byes	LegByes	Wides	NoBalls	Total Extras
-1		10	-	364.4	-	49	1648	4.52	25.75	34.19	44	8	42	88	152
Summary for U/17-1	Batting	Innings	Dedarations	Overs	Maidens	Wickets	Runs	Rurs / Over	Runs / Wicket	Balls / Wicket	Byes	LegByes	Wides	NoBalls	Total Extras







For all your party needs



Call Nick on 9801 3355

For all your Cricket and Hockey gear go to

Maddocks Sports Blackburn

Mary St, Blackburn

Thankyou for supporting junior cricket.

Call Anthony on 9894 1869







THE BEST LOCAL ADVERTISING MONEY CAN BUY

\$150 FOR A CHANCE TO SECURE THE NAMING RIGHTS!!!



NAMING RIGHTS FOR 12 MONTHS JULY '07 -JUNE '08

THE SCOREBOARD @ KNOX GARDENS RESERVE HITS YOUR TARGET AUDIENCE - BIG TIME!!!

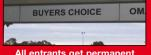
WITH OVER 100 FOOTBALL GAMES AND 50 CRICKET GAMES

Plus daily & weekly exposure through school drop-offs, user group activities and Sunday community church, your message gets massive exposure.

HOW IT WORKS:

EACH YEAR WE RAFFLE OFF THIS SPACE

ENTRY IS \$150 - THIS INCLUDES:



All entrants get permanent 12 month sign under verandah at the ground

- Entry into the draw
- President's Lunch Invitation for 2 people on Saturday 7th July - includes 2 course lunch + beer & wine for 2 hours (12noon-2pm) + entry to the Knox v Wantirna South game

Knox Junior Football Club - Contact Brett Kenny - 9802 2533 (wk) or 0410 405 499 Knox Senior Football Club - Contact Wayne Adams - 9885 9795 (wk) or 0425 762 169 Knox Gardens Cricket Club - Contact Bill Leane - 0411 289 319



U/17 2's Season Review

It all started in late August when I was thinking am I going to have a full team to coach this season. Starting off with only 10 players wasn't so bad considering I couldn't get that many for the whole of last season. The team was off to a flyer early with a first round bye and at that stage I was thinking that could be our best result for the year. But this bunch of kids proved me wrong and although we didn't win the first game against The Basin, scoring 93 runs in 17 overs in a rain affected match showed some good signs for the rest of the season. The lads then travelled to Johnson Park where everyone applied themselves really well with good efforts from Matt Bakes, Jack Milne and Kurt Smith. This unfortunately was the only time we were able to bat out our overs for the rest of the season. With a strong bowling effort we were able to chalk up our first win for the year and it looked like good times ahead.

We got to the half way point of the season and we were sitting in 2nd place on the ladder after some other good team efforts. Russell Bond and Bumeke joined the team after silly old Ryan Metherall broke his arm and we finally had a full team to play with. Matt Bakes was the standout before Christmas but if we were going to make a run at the finals we would need more players to step up to the plate. Matt Hutchins with a couple of match winning innings with the bat and Daniel Hoggett taking wickets when we really needed them got us to the last game of the season sitting 3rd on the ladder. Again playing The Basin rain effected the first week so it was down to a one day match the following week. A win would see us finish 2nd or 3rd. Losing would mean that there would be no finals for us this year. Two wickets down in the first two overs wasn't the best start but Scott Wilson and again Matt Hutchins guided us to a very impressive score of 134 off 25 overs. The team really looked switch on and in the zone whilst on the field. Bowling very tight we managed to put the pressure on the other side and 2 wickets from Daniel Hoggett and 4 from Greg was enough to roll The Basin for a measly 64.

Finishing the year second on the ladder was a great result for a year full of hard work. Playing the semi final against Mountain Gate was always going to be tough and in the end they were just a bit too good on the day and we didn't play our best cricket. This wasn't the best way to finish off what was a great year for the boys but we will all be better off for the experience and know what to expect in the future years.

Much more highs than lows with major improvements from players such as Jack Milne, Daniel Hoggett, Daniel Taylor and even Bart Hoggett. Hopefully this very talented group of kids can all come back together next year and keep looking to improve on their games and we'll have a great 2007/08.

Coach Out!
Daine Vernon







451

4

247 8 5

98

98

118

89

ଥ

Paponkolacu, Greg

Milne, Jack

Total Players:

Taylor, Daniel

Smith, Kurt

Wilson, Scott

Metherall, Ryan

Hoggett, Daniel Hutchins, Matt Lepore, Ryan

Hoggett, Bart

06/07 season in review

88

45

8

9

19,9

Innings: A∥	
Finals: Not Incl. Finals	
Comp: Juniors	
Season: 2006/2007	
eam: U/17-2	





8 8 8

Cat

Econ Strk Best Rate Rate Bowl 31.6

3

Sqre

.50s/ 100s

*

4 8 2

Burneke, Wooke

Band, Russell

Donald, Mitch

Bleach, Matthew

Bakes, Matt

8

ౙ

8

æ













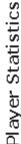














Inning
. Finals
Not Ind
Finals:
Comp: Juniors
Season: 2006/2007
Team: U/17-2

igs: All Innings

Batting Statistics

Best Pe	Best Performa	inces for U/17-2		Scores fo	Scores for U/17-2			Dismissals for U/17-2	for U/17	137
Name	Runs	Opponent	nt	Score	#	%	Ī	How Out	#	
utchins, Matt	ß	Rnd 5 vs Rowville	wville	Ducks	11	12.22	_	Not Out	tt	_
Bakes, Matt	R	Rnd 3 vs Johnson Park	son Park	6-*0	42	46.67		Caught	8	١
Bakes, Matt	4	Rnd 8 vs Eildon Park	on Park	10 - 19	17	18,89		Bowled	8	
utchins, Matt	4	Rnd 10 vs The Basin	e Basin	20-29	8	88		Run Out	m	
utchins, Matt	4	Rnd 7 vs Sth Belgrave	3elgrave	30-39	7	7.78		B₩	m	
Σ	Most Runs	s for U/17-2		40 - 49	3	3,33	ゴ	Hit Wicket	'	
omely			Vac	59-59	2	2,8	S	Strimbed	9	
Hitchine Mat	Matt	231	25.67	69 - 09			Ĭ'n	Caught Behind	_	
#cM Solver Mat	###	23 62) [; G	07 - 07	,		S and	Caught & Bowled	П	
Oanta, Flag	114	3 5	ý τ ί κ	80-88	,)	Unknown	'	
210	. - -	777	7	6-8			ľ	Totals	8	_ا
ă	Best Avg	for U/17-2		100 - 10a					-	Ш
Name	en.	Runs	Ava	007 077			Avg by	Avg by Batting Position for I	sition to	긴
Halos Mat	As#	200	27.5	621 - 011			Pos.	Runs	Onts	
Lindrey I.	#1	3 8) (130 - 149			1	219	0	
HUULTIII IS, IMIAU	Matt	12	ò	150+	,	,	·	104	۶	╀
Wilson, Scott	ğ	92	19	Totals	8		4	t i	ا	+
				200	3		۳.		00	_

Ϊ	How Out		#		%
4	Not Out		13		14,4
	Caught		8		4
	Bowled		8		31.1
Н	Run Out		ო		3,3
	ВW		ო		3,3
三	Hit Wicket		٠		-
S	Stumped		9		6.7
Cau	Caught Behind				-
Caud	Caught & Bowled		н		1.1
5	Unknown		٠		
	Totals		8		
Avg by	Batting Position for	sitio	in for	ì	U/17-2
Pos.	Runs	ŏ	Outs		Avg
1	519	0.	6		24.33
2	104	1	99		10.4
9	120	ω	8		18.75
4	197	0.	9		21.89
5	117	' '	7		16.71
9	107	ω			13.38
7	69	ω	8		8.63
8	æ	1,	7		4.71
9	8	·	6		9.83
10	22	(-)	Э		8.33
11	6	.,	2		4.5

Most Ducks for U/17-2

Hoggett, Bart





Innings: All Innings
Finals: Not Incl. Finals
Comp: Juniors
Season: 2006/2007
Team: U/17-2

Bowling Statistics

	Wicket Hauls	s for U/17-2
Avg	Hanl	#
12,56	1	83
12	2	13
10.5	e	5
	4	3
Avn	5	-
10.29	9	-
10.5	7	
2 2	00	-
4	6	

Most Wickets for U/17-2	0/17-2		3
Name	Wickets	Avg	
Hoggett, Daniel	319	12.56	
Hutchins, Matt	15	12	
Bakes, Matt	12	10.5	
Best Bowling Avg for U/17-2	r U/17-2		
Name	Wickets	Avg	
Paponkolacu, Greg	7	10.29	
Bakes, Matt	17	10.5	
Hutchins, Matt	51	17	
Best Economy Rate for U/17-2	or U/17-2		
Name	Overs	Econ	
Bakes, Matt	63.1	2	
Hutchins, Matt	66.2	2.72	
Smith, Kurt	89	2.88	
Best Strike Rate for U/17-2	r U/17-2		
Name	Overs	S/R	
Paponkoladu, Greg	21	18	
Hoggett, Dariel	53.1	19.9	
Taylor, Daniel	11.2	20.7	

Rnd 4 vs Mountain Gate

Hoggett, Dariel Hoggett, Dariel

Rnd 9 vs Ferntree Gully

Rnd 4 vs Mountain Gate

Hutchins, Matt Hutchins, Matt

Rnd 3 vs Johnson Park

Rnd 3 vs Johnson Park

Rnd 10 vs The Basin Rnd 8 vs Eildon Park

4/18

Hoggett, Daniel Paponkolacu, Greg

7

\$\$ \$

Hutchins, Matt

Bakes, Matt

Rnd 6 vs Belgrave

Best Performances for U/17-2

9





Innings: All Innings Finals: Not Incl. Finals Comp: Juniors Season: 2006/2007 Team: U/17-2

Game Statistics

Count ம 4 Results For U/17-2 Result Totals ₩ 50

Rnd 4 vs Mountain Gate Rnd 5 vs Rowville Highest Score for U/17-2 Lowest Score for U/17-2 Opponent Score 9/1/6 9/121 Score

Summary for U/17-2	.2
Bowling	
Inrings	10
Delarations	-
SJB/IO	365
Maidens	99
Wickets	88
Rurs	1194
Rurs / Over	3.27
Runs / Wicket	14.56
Balls / Wicket	26.71
Вуес	51
LegByes	12
Wdes	72
NoBalls	41
Total Extras	176

1256

E

Я

Dedarations

Q/eg/s Maiders Wickets

Innings

Summary for U/17-2

8383

4

4

Leggyes

8 8

8 6

Total Extras

NoBalls ¥des

R

16.31 3,91

> Rurs / Wicket Balls / Wicket

Rurs / Over

Runs







JUNIOR PLAYERS WANTED

Season 2007-08

TEAMS TO BE FIELDED WILL BE:

UNDER II: (SOFT CRICKET BALL) I TEAM

UNDER II: (HARD BALL) 2 TEAMS

UNDER 13: 2 TEAMS

UNDER 15: I TEAM

UNDER 17: 2 TEAMS

TRAINING COMMENCES MID TO LATE SEPT.

REGISTRATION DAY SUNDAY I6TH SEPT AT IO.OO AM - I2 NOO<u>N.</u>

FOR FURTHER INFO CALL: ANDREW HAWKES 0414 605 492, DAVID HANCOCK 0419 375 811 OR BILL LEANE 0411 289 319







Vets 1's Season Review

It's our 3rd season of Vets in the Ferntree Gully Cricket Association and second in Division 1 after playing in Division 2 and winning the grand final, and then last year our first season in division 1 and playing in the semi finals and losing we were keen to go one step better and at least make the Division 1 grand final. In our 5 years of Vets we have always at least made a Semi final and our expectations for what was to be our last year together (with some apparently now moving on), were HIGH!!

The **season started** badly where were beaten in the first round by Bayswater. We made only 111 and were easily passed by Bayswater. Highlight of this round was Jeremy Homfray with a top score of 30.

The **2nd** round saw us bounce back with a great win against The Basin where we made 8/162 with Scott Taylor top scoring with 38 but we then bowled out The Basin for a total of 35 where Jimmy Reid and Ray (the Beanbag) Matchett both taking 3 wickets a piece for not many runs.

The **3rd** round saw us play against Ferntree Gully where we made 158 with Jimmy Reid and Ross Gregory both score well. Jimmy with 39 and Ross with 37. We managed to get Ferntree Gully out for 139 where Rod Gunn bowled very well and had the figures of 3/8.

The 4^{th} round saw us make 172 with Jimmy Reid and Ray (pirate) Borg top score with 43 no. and 40 no. We then had Mountain Gate for 5/121 with Lee Metherall getting 3/18.

The **5th** round saw us make 141 against Footballers with Rod Gunn top scoring with 41no. We then bowled Footballers out for 134 with Rod Gunn performing with the ball this time taking 3/17.

The **6th** round saw us take on Belgrave who last year beat us the Semi Final and where we wanted to get revenge. We batted first and made 190 with the main contributors Ray (pirate) Borg 40 no. and Rod Gunn with 35. Belgrave made a total of 186 and as usual it was a close game with Jon Magill taking 3/42 and Jimmy Reid taking 2/23.

The $7^{\mbox{th}}$ round saw us play against Johnson Park with us taking the points.

The 8^{th} round saw us play against Wantirna South for a battle for top spot. Wantirna South made 9/134 with Bill Leane taking 4/18. After a long battle we made the required runs with Scott Taylor making 41 no Darren Shepard making 40 no.







We went into the **final round** needing a draw to retain top spot. The day was to be very hot and after some great talking by our captain Cam Taylor he managed to convince Eildon Park it would not be in anyone's interest to play.

As luck would have it we finished on top and then found we were to play against Belgrave again in a **semi final** (this was Bad Luck) We made 9/152 with Rod Gunn getting 42 no. and Roy (magic millions) Keenan making 31. The huge transfer fee we paid for Roy had finally paid off. Belgrave then made the necessary runs in quick time.

Belgrave then went on to play against Wantirna South and win their second grand final in a row.

The highlights for the year were:

- Ross Gregory wearing bigger pants to hide the increase in his weight (Sorry Ross it didn't work).
- Ray Matchett sledging anyone who would look his way (only team mates only of course.)
- Lee Metherall who had us all laugh at various stages of every game with his quick witt
- Ray Borg never fielding and hobbling like a Pirate.
- Bill Leane with his many personalities (which one would he bring this time)

Overall a great year but with a bit of luck we will meet Belgrave in a grand final not a semi final.

Player of the Year was: Jon McGill for his consistency with the ball.

Thanks go to Cameron and Scott Taylor for their organising and to the 17 guys who played during our 10 game Season. We will be recruiting during the Winter so that when Pre-Season Training (not) kicks off, we are all 20kgs over weight and ready for another BIG Year.

Ray Borg





Innings: All Innings	
Finals: Not Incl. Finals	
Comp: Veterans	
Season: 2006/2007	
eam: Vets 1st	

Player Statistics

TOY Pts	8	121	8	8	R	8	160	9	133	8	7	4	229	149	100	К	201	81	0	8	88	160	S	9	
55 PF	0	0	0	0	0	0	0	0	0	0	0	0	0	0	0	0	0	0	0	0	0	0	0	0	
RO																							-		
сtр	-	-	-				-	-	-	-	,	-	-	-		-	-	-	-	-		-	-		
Cat								-				-		1	П	2	-				ო		-		
5WI											-		-		-	-		-				-	-		
Best Bowl	-	-	3/18		9/0		3/17		2/21	-	-	3/18	4/14	3/3	2/15	1/10	3/13	0/17	-	1/25	1/16	-	-	1/13	
Strk Rate	-	-	15		-		33.6		43.2	-	-	4	15	8	42	21	33.8	-	-	8	Я	-	-	8	
Econ 8 Rate F	-	-	3.9		4		4.4		3.5	-	-	3.7	9	3.6	3.1	4.2	3.6	3.4	-	4.2	5.7	-	-	2.2	
Avg E			9.75				24.4	-	25.2			88	7.5	16.6	8	14.75	19.83	-		83	8	-	-	13	
A A		_	39		00	_	122 2	_	126 2	_	_	112 2	120 7	# 88	88	59 14	119 15	17	_	83	8	_	_	13	
3	-	_	9		-		5	_	5	_		4 1:	16 1	2	4	4	6 1:	-	_	1 2	1 3		_	1	
Σ			1				2	-	1		,	2	8	9	7	1	4	1		1			-	1	
0			9		2		88	-	8			30.4	8	23.2	88	14	33.5	2		9	9		-	9	
Avg	91	24.2	-	51	8	16.8	26.25	9	24.33	9	7	1	19	16.8	27.5	15	292	-	-	-	13.6	22,86	-		
Hi Scre	14	*4	* Ö	17	8	33	41* 2	9	30	91	7	1	15	 8	*8	14	43* 2	*2	-	*4	88	41* 2	 	-	
50s/ 100s 5	-/-	, -/-	-/-	-/-	- <i>-</i>	- <i>-</i>	- <i>-</i>	-/-	-/-	- <i>f</i> -	- <i>-</i>	- <i>-</i>	- <i>-</i>	- <i>f</i> -	? -/-	- <i>-</i>	-/-	- <i>f-</i>	- <i>f</i> -	7 -/-	- <i>-</i>	, -/-	- <i>-</i>	-/-	
R 50	. 8	_	9				105	. 9	73			1	. 61			15	_	22	<u> </u>	4			5	<u> </u>	
	-	2 121	1				1	-	3 7	1 2		1	2 1	ω	2	1 1	2 131	1 2	_	1 4	1 6	1 160	1	_	
I NO	2	7	1	2	<u>.</u>	5	5	1	9	ω.	т	2	3	5	4	2	7	1	•	1		8	1	•	
9	Ю	7	2	2	1	S	9	1	7	4	1	9	7	9	2	2		1	2	1	9	8	1	1	72
Name	Amos, Chris	Borg, Ray	Byass, Don	Chilvers, R	Fortuin, W	Gregory, Ross	Gunn, Rod	Hawkes, Andrew	Homfray, Jeremy	Keenan, Roy	Keenen, D	Leane, Bill	Magill, Jon	Matchett, Ray	Metherall, Lee	Ralph, R	Reid, James	Ritchie, K	Robertson, S	Shepherd, Darren	Taylor, Cameron	Taylor, Scott	Thomas, Dave	Zealley, G	Total Players:
																				_			-		



7

Innings: All Innings
Finals: Not Incl. Finals
Comp: Veterans
Season: 2006/2007
Team: Vets 1st

Batting Statistics

88 4

糽

8 2

aught owled

smissals for Vets 1st

w Out

31.1

ကဖြ

nout

ĕ

1 5 4

4 4

mped

Wicket

t Behind & Bowled

SOW

otals

Runs

ន្តន្រន

Metherall, Lee

Gunn, Rod

Fortuin, W

Name

	Scores for Vets 1st	· Vets 1st		Ĭ	IIŒ
ıt	Score	4	%	HG	18
ain Gate	Ducks	2	2.7	2	ᄓᄋ
ballers	6-*0	¥	45.95		ီ
na South	10 - 19	14	18.92	B	I W
ain Gate	20-29	11	14.86	2	ΙΞ.
grave	30 - 39	7	9.46		
na South	40 - 49	9	8.11	ŧ	17.
	89-89	,		æ	ΙZ
Δvα	69 - 09			Caugh	I-F
8 8	97 - DC			Caught	+
3 %	68 - 08		-	Š	l¥l
K	66 - 06			_	2
] - 1	100 - 109			Avo hv B.	
	110 - 129			Doc	1
Avg	130 - 149			-	
Rì	150+			4 (
27.5	Totals	74		u (
8,32				יי	- 1
	Most Ducks for Vets 1st	for Vets 1	st	4	
					ı

	,	And ha	Datting Do	sition for	Under 1s4
		HAG DA	ANY DY BALURY POSITION ION VELS IS	SI UULI IUL	vets Is
		Pns.	Runs	Outs	Avn
					n
	'	1	8	00	11.13
,		2	184	ഗ	898
4		m	203	7	R
Vets 1st	st	4	84	8	11.5
	Ducks	2	157	9	26.17
	1	9	138	7	19.71
	1	7	124	9	41,33
		8	83	4	13.25
		6	37	4	9.25
		10	16	1	16

Name Borg, Ray Taylor, Cameron ₽





Innings: All Innings
Finals: Not Incl. Finals
Comp: Veterans
Season: 2006/2007
Team: Vets 1st

Bowling Statistics

Best	Perform	Best Performances for Vets 1st	Most Wickets for Vets 1st	ets 1st
Name	Runs	Opponent	Name	Wickets
Magill, Jon	4/14	Rnd 7 vs Johnson Park	Magill, Jon	19
latchett, Ray	3/3	Rnd 2 vs The Basin	Reid, James	9
Magill, Jon	3/8	Rnd 3 vs Ferntree Gully	Gunn, Rod	S
Reid, James	3/13	Rnd 2 vs The Basin	Bost Bowling And for Vots 1s	. Vote 1e
Gunn, Rod	3/17	Rnd 5 vs Footballers	Di Barre Brilliano Jeso	Wickets
Byass, Don	3/18	Rnd 4 vs Mountain Gate	Manil Joh	16
Leane, Bill	3/18	Rnd 8 vs Wantima South	Reid James	ء اد
Magill, Jon	3/42	Rnd 6 vs Belgrave	rady salites	
	!	n in Mining or in its	Doct Promount Date for Units 1	Under 1

	Wicket Hau	Wicket Hauls for Vets
	4	TST
	Hanl	#
Т	1	7.7
Т	2	2
1	Э	
	4	1
$\overline{}$	5	-
\top	9	-
– 1	7	-
	8	7
	6	-
	4	-

Wickets

19,83

			u		<u></u>			~			
7.5	19,83	L	Econ	Э	3.14	3.5		S/R	15	21	8
16	9	or Vets 1st	Overs	8	8	8	Vets 1st	Overs	4	14	23.2
Magill, Jon	Reid, James	Best Economy Rate for Vets 1st	Name	Magill, Jon	Metherall, Lee	Homfray, Jeremy	Best Strike Rate for Vets 1st	Name	Magill, Jon	Ralph, R	Matchett, Ray





Innings: All Innings
Finals: Not Ind. Finals
Comp: Veterans
Season: 2006/2007
Team: Vets 1st

Game Statistics

Results For Vets 1st	Count	7	1	8	Lowest Score for Vets 1st	Opponent	Highest Score for Vets 1st	Opponent	Rnd 6 vs Belgrave
Re	Result	Win	SSOT	Totals	Lowe	Score	High	Score	8/190

st															
Summary for Vets 1st	Bowling	Innings	Delarations	Overs	Maidens	Wickets	Rurs	Rurs / Over	Runs / Wicket	Balls / Wicket	Byes	LegByes	Wides	NoBalls	Total Extras
st		8	-	283.1		23	1227	4.33	23.15	32.06	25	35	06	10	129
Summary for Vets 1st	Batting	Inrings	Dedarations	Overs	Maiders	Wickets	Rurs	Rurs / Over	Runs / Wicket	Balls / Wicket	Byes	LegByes	Wdes	NoBalls	Total Extras







Vets 2's Season Review

Reaching the Semi-Final stage of the competition again, represents a fairly good result, however, an injury to one of our better players and the extreme heat that the final was played under certainly disadvantaged us. In the end a younger and fitter North Blackburn proved too strong for us, with a very good fielding effort and strong batting and bowling all-round. Our congratulations go to Nth Blackburn who were able to go on and beat the previously unbeaten Upper Ferntree-Gully in the final.

During the season the withdrawal of two teams before Xmas, and then the forfeit of Monbulk against us, made it feel as though we seemed to play the same sides time and again. In the end we played 5 of our 9 games against the two sides that played of in the final.

Having said all that we had some very good performances during the year, with Dirk and Seddick performing strongly with bat and ball along with John Mills when available. Glenn Maestri's batting showed consistency, while his bowling had some very good days and some not so good. While Peter Webb showed a few glimpses of his previous form he was not as consistent as past years. Wayne Fontaine gave some very good batting displays before the break.

Colin Powerlet was a welcome addition, bowling very well towards the end of the season and very good in the field. Along with Phil Treloar and Arnie they were often called upon to make valuable contribution with the bat. Certainly Phil's batting against Ferntree Gully was a season highlight.

Rob Cottle was the most consistent bowler all year, and no side was able to get on top of his leftarm medium

(maybe slow medium), rarely going for more than 12 runs from his 6 overs.

Overall, it was a strong team performance although dropped catches and our ability across the field were the biggest areas of difference between ourselves and the sides that played of in the final.

In finishing, we need to make special mention of our Wicket-keeper, David Hancock, who clearly had his best year behind the stumps, but also performed very well with the bat, across several positions during the year.

Well done to David, and well done to all that helped make the Vets 2 year a very enjoyable one.

Lindsay Mackay





Innings: All Inning	
Finals: Not Incl. Finals	
Comp: Veterans	
Season: 2006/2007	
Team: Vets 2nd	

S
.≃
-
S
Ή.
Ö
_
S
ď
->
Ó
$\overline{}$

Name	9	I	ON.	~	50s/ 100s	Stre	Avg	0	Σ	3	~	Avg	Econ Rate	Strk Rate	Best Bowl	SWI	Cat	фs	RO	S ₹	TO¥ Pts
Bakker, Greg	П	1		ო	- <i>}-</i>	ო	ო						-			-	-	-	-	0	ო
Brown, J	П	П		9	- <i>\</i> -	9	9						-		-	-	-			0	9
Cottle, Rob	00	7	1	22	- <i>}-</i>	77	10.67	8	11	m	119	39.67	2.5	8	1/13	-	ო	-	-	0	119
DeSilva, Dirk	S	S	1	111	- <i>\</i> -	41*	27.75	23	4	9	8	10.33	2.3	22	2/12	-	е			0	8
Brntzen, A	4	4	ო	83	- <i>}-</i>	14*	R	ო			8		9		0/18	-	-	-	-	0	R
Fortuin, W	9	9	1	82	- <i>\</i> -	43*	16.8	ន	П	00	6	12.13	4.2	17.3	3/10	-	2			0	189
Gunnasekara, Upa	1	П	1	77	- <i>}-</i>	21*		9	П	2	88	14	4.7	8	2/28	-	-	-	-	0	41
Hancock, David	7	_		R3	- <i>-</i> -	88	7.43	0.3			9		833				4	п		0	E
Maestri, Glenn	ω	7	2	121	-}-	4 3*	24.2	Ж	2	4	163	40.75	4.5	22	2/25	1	,			0	199
MdKay, Lindsay	7	9	ო	41	- <i>\</i> -	51	13.67	22.5	П	2	9	8	4.4	27.4	2/9	-	-			0	8
Mills, John	4	4	1	901	- <i>\-</i>	32	36.33	12	2	2	42	21	3.5	8	1/20	-	-			0	129
Morris, I	П	П	1		- <i>\</i> -	*0							-		-	-	-			0	0
O'Dannell, B	1	1			- <i>\-</i>	-		С			12	-	4	-	0/12	-	-			0	0
Powerlett, Col	ω	ω	1	29	- <i>\</i> -	8	9.57	16.4		1	82	8	5.1	100	1/20	-	1			0	8
Rice, C	П	П		6	- <i>}-</i>	6	6	9		7	ᄗ	77	2	Я	1/12	-	-	-	-	0	51
Treloar, Phil	00	00		107	- <i>\-</i>	8	13.38	т			ន	-	7.7	-	0/0	-	2			0	117
Votersen, Sedick	9	9	2	901	- <i>}-</i>	42*	27.25	В	1	9	130	21.67	5.2	83	3/29	-	2		-	0	194
Webb, Peter	7	7	1	107	- <i>}-</i>	4 2*	17.83	82	4	00	121	15.13	3.6	25.5	3/15	-	1			0	302
Total Players:	9																				





Innings: All Innir	
Finals: Not Incl. Finals	
Comp: Veterans	
Season: 2006/2007	
Team: Vets 2nd	

Batting Statistics

es fc	es for Vets 2nd		Scores for Vets 2nd	Vets 2nd		0	Dismis
	Opponent		Score	4	%	Ĭ	How O
Ŗ	Rnd 5 vs Rowville	ville	Ducks	4	4. R	_	Not Or
6 vs E	5 vs Bladdburn North United	orth United	6-*0	88	48.15		Caught
"	Rnd 3 vs Knox	×	10 - 19	8	22:22	Ш	Bowled
Rnds	Rnd 9 vs Ferntree Gully	e Gully	20 - 29	91	12.35	~	Run Oc
Rnds	Rnd 9 vs Ferntree Gully	e Gully	30-39	2	6.17		MBW
aV Ve	rr Vets 2nd		40 - 49	5	6.17	臣	Hit Wick
	Pilne	DAG	50 - 59			ਲ	Stumpe
	121	2 ×	69 - 09			Oani	Caught Bel
	= =	27.75	97 - DC			Caud	Caught & Bo
	1 5	2 6	80 - 83			ð	Unknow
			66-06				Totals
r Vet	r Vets 2nd		100 - 109				
	Runs	Avg	110.120		Ī	Avg by Battir	3911
	109	8,33	120 - 011	'	\ '	Pos.	æ
	8	8	130 - 149	-	-	Н	ξ
	0	5	150+	-	-	٥	6
	111	27.75	Totals	81		ı	3 t
						- -	3

88.33 9.75 9.75

sals for Vets 2nd

삐삐리

T		-	<u>'</u>	+	
_	S	Stumped	-		'
	Cau	Caught Behind	4		4.9
	Caud	Caught & Bowled			'
	\supset	Jnknown	•		'
	-	Totals	81		
	Avg by	Avg by Batting Position for Vets 2nd	sition for	Vets	7
\prod	Pos.	Runs	Outs	ď	Avg
\prod	1	153	7	김	21,86
\prod	2	189	9	R	31.5
	ო	158	7	81	22.57
	4	110	7	Ħ	15.71
cks	2	99	8	σ	8.13
1	9	47	7	9	6.71
1	7	96	9		19
1	8	98	9	17	14.17
1	6	89	4		17
	01	42	4	π	10.5
	11	31	Т	(')	떠

Most Ducks for Vets 2nd

Cottle, Rob Desilva, Dirk O'Donnell, B Votersen, Seddk

Best	Perfori	mances fo	Best Performances for Vets 2nd	
Name	Runs		Opponent	
Fortuin, W	43*	Rn	Rnd 5 vs Rowville	ille
Maestri, Glenn	43*	Rnd 6 vs E	Rnd 6 vs Blackburn North Unite	orth Unite
otersen, Sedick	*2	8	Rnd 3 vs Knox	×
Webb, Peter	4 2*	Rnd 9	Rnd 9 vs Ferntree Gully	Gully
DeSilva, Dirk	41*	Rnd 9	Rnd 9 vs Ferntree Gully	Gully
Σ	lost Ri	Most Runs for Vets 2nd	ts 2nd	
Name	ne		Runs	Avg
Maestri, Glenn	Glenn		121	24.2
DeSilva, Dirk	e Pirk		111	27.75
Mills, John	John		109	36,33
	Best A	Best Avg for Vets 2nd	s 2nd	
Name	ne		Runs	Avg
Mills, John	John		109	36.33
Brntzen, A	an, A		83	8
DeSilva, Dirk	e. Dirk		111	27.75





Innings: 세 Inni
Finals: Not Ind. Finals
Comp: Veterans
Season: 2006/2007
Team: Vets 2nd

HINAIS: NOTING, F	
comp: Veterans	

Wicket Hauls for Ver 2nd	Znd for Znd fo	2												
Wicket Hau 27 2 3 3 4 4 5 6 6 7 7	Wicket Hau 2 1 2 3 3 6 6 9 10	ıls for Ve	덜	#	12	11	4		-		-	. •	-	'
		Wicket Hau	7	Haul	1	2	e	4	5	9		8	6	10

Best Bowling Avg for Vets 2nd Name Wickets Desilva, Dirk 6 Fortuin, W 8 Webb, Peter 8
Best Economy Rate for Vets 2nd

Overs
83
Votersen, Sedick
Weldb, Peter 34



Wickets

 ω

Webb, Peter Desilva, Dirk

Fortuin, W Name

Most Wickets for Vets 2nd

Best	Perfor	Best Performances for Vets 2nd
Name	Runs	Opponent
Fortuin, W	3/10	Rnd 2 vs Ferntree Gully
Webb, Peter	3/15	3/15 Rnd 6 vs Blackburn North United
Fortuin, W	3/29	Rnd 5 vs Rowville
Votersen, Sedick 3/29	3/39	Rnd 3 vs Knox





4
4
8
r Vets 2nd
pponent
s Ferntee Gully

Innings: All In	
Finals: Not Incl. Finals	
Comp: Veterans	
Season: 2006/2007	
Team: Vets 2nd	

nnings

Ś
Ë
S
ä
st
ō
Ĕ
50

or V					o for		Rnd 2 vs		ē ē	▫	Rnd 2 vs				
Results For Ve	Result	Win	SSOT	Totals	Lowest Score for	Grore		-	Highest Score for	Score	9/189 Rnc				
nd		8		986	23	47	1068	4.01	22.72	33,96	8	17	Ю	ĸ	106
Summary for Vets 2nd	Bowling	Inrings	Delarations	Overs	Maiders	Wickets	Runs	Rurs / Over	Rurs / Wicket	Balls / Wicket	Byes	LegByes	Wides	NoBalls	Total Extras
nd		8	,	284.5	-	99	1169	4.1	18.56	27.13	83	88	60	10	125
Summary for Vets 2nd	Batting	Innings	Dedarations	Overs	Maidens	Wickets	Rurs	Rurs / Over	Runs / Wicket	Balls / Wicket	Вуез	sexgoen	sapiM	sliaBoN	Total Extras









Proud sponsors of

Knox Gardens Cricket Club 2006/07

For all your Graphic Design, Printing, Advertising and Creative requirements Call Neil Cripps on 9801 2377





Supporting young cricketers in the community.







Vets 3's Season Review

The year started with great enthusiasm, unfortunately the numbers were not quite right with only 8 players for the first couple of games. The team tried valiantly, but with insufficient numbers was supported by *Sam Bakker*, from one of our under11 sides & also the son of one of the players.

As the year progressed so did the numbers. Although no matches were actually won (we did win one but the points were taken from us), by the end of the season not only were we competitive but our skill levels had improved(hard to believe I know). The improvement was not due to the constant training that the team performed in the bar, it was due to the fact that those who did play when they were young started to remember how to play again.

Even though our numbers were down each game, we posted very competitive scores. However, it is very hard to defend any score when you only have 7, 8 or 9 players in the field. We did manage to pick up some more players as the season went on, however we lost a few to injury. The one game we did win was when we actually had 11 players, but lost the points due to a technicality!

I look forward to next season & seeing all those guys back & fielding a full side each game.

Lastly, I would like to thank every guy who played throughout the season for their enthusiasm & support in a very trying year.

Ray Buckett





Innings: All Inning
Finals: Not Incl. Finals
Comp: Veterans
Season: 2006/2007
Team: Vets 3rd

S
ĕ
ξį
Stě
<u>h</u>
Š
亩

														_									_
70₹ Pts	88	4	178	0	22	2	24	B	8	24	ß	ß	47	Z	131	4	77	23	243	104	74	0	
S &	0	0	0	0	0	0	0	0	0	0	0	0	0	0	0	0	0	0	0	0	0	0	
8	٠	-	-		•	-	-	-	-		-		-	•	-	-	-	-	-	-	-	-	
фs		٠						٠															
Cat		1	-	-	-	1	-	-	-	-	-	1	-	-	-	-	-	-	-	-	-		
SWI																					1		
Best	2/9	2/34	1/10	-	1/12	1/25	-	1/21	0/23	0/13	2/23	2/20	1/18	0/18	0/4	1/31	1/35	0/0	2/29	1/34	5/38	-	
Strk Rate	8		51	-	8	19	-	74	-	-	21	72	98	•	-	108	88	-	44.4	146	7.2	-	
Econ S Rate R	4	5.6	4.7	-	8.1	8.9	-	5,3	3.8	2.2	7.9	2.7	3.3	6.3	4	5.6	5.8	2	5.2	5.8	4.3	-	
Avg E	14.83	19.5	4 ,	-	4	27.5	-	21	-	. 4	27.5	10.67	8	-	-	101	88	-	38.4	141	5.2	-	
~	89	39 19	7 88		4	38 Z	_	21 2	83	13	28	32 10	4	8	4	101 1	88	74	192 38	141 1	8	-	
3	9		2	-	1 4	2	-	1 2	-	-	2		2 4		-	1 1	1	-	5 10	1 1	5		
Σ	,	-	1	-	-	-	-	-	-	1	-	1	-	-	-	-	-	1	0	-	1	-	
0	8	7	17	-	5.4	6.2	-	4	9	9	7	12	12	9	1	18	9	12	33	24.2	9	-	
Avg	5.5	16	21,86		10.5	6.5		-	ω	12	18.5	ω	11	7.33	43.67	7.5	2	2)	37.6	15.67			
Sre	9	16	43* 2	*0	K3	19	*45	40*	8	18*	8	*	14	14	88*	8	2	*9	40*	39	14*	*0	
50s/ 100s	- <i>-</i>	- <i>-</i> /-	, - <i> </i> -	- <i>f</i> -	- <i>f</i> -		: -/-	, -/-	-/-	- <i>f</i> -	-/-	- <i>f</i> -	-/-	-/-	: - <i>-</i>	- <i>f</i> -	- <i>-</i>	, - <i>f</i> -	, - <i> </i> -	- <i>f</i> -	- <i>f</i> -	- <i>f</i> -	
A 15	8	16	153		9	8	24	4	8	24	32	ω	8	8	131	8	2	23	188	8	14		
Q.	,	-	1 1	1	-	2	1 2	1 6	-	1	1	1	-	-	5		-	1	2 1	-	1	1	
	9	1	8	1	9	9	1	1	1	e	8	2	2	m	00	4	1	2	7	9	1	1	
9	9	9	8	1	9	7	1	1	1	е	9		2	е	8	4	1	2	7	9	1	1	81
Name	Allan, C	Arbuckle, Steve	Bakker, Greg	Bakker, S	Brown, J	Buckett, Ray	Chandler, A	Christiansen, Garry	Corbet, A	L'Huiller, V	McDermott, Matt	Mills, John	Mollica, T	Morris, I	Ray, David	Ray, P	Riœ, C	Tantrum, J	Thomas, Dave	Thomas, P	Treloar, Phil	Wrjeratne, P	Total Players:



y Batting Position for Vets 3rd

7

Avg ≓

Outs ω ø Φ

Runs

43.67

131 તી

<mark>₩</mark>

Runs

Best Avg for Vets 3rd

37.6

88

Thomas, Dave

Tantrum, J Ray, David

Name

88

28.83

173

21.5 88

nas: All Inninas	,
Inni	
I. Finals	
Finals: Not Incl	
Comp: Veterans	_
Season: 2006/2007	-
Team: Vets 3rd	

Batting Statistics

		-	54
Dismissals for Vets 3rd	How Out	Not Out	Caught
Vets 3rd	#	19	21
	%	25.7	8.4

8,0

RunOut Bowled

Rnd 6 vs Johnson Park

Thomas, Dave

Tantrum, J

Rnd 3 vs Upper FTG Rnd 7 vs The Basin

Christiansen, Garry

Bakker, Greg

Rnd 4 vs Rowville Opponent

Best Performances for Vets 3rd

Runs ₩. **各 各 各** <u>%</u>

R

4 ம ĊΨ.

2,7

Hit Wicket

Stumped

9.5

4.1

ught & Bowled aught Behind

Unknown

Totals

													Δνί	8	-
	%	8.11	40.54	25.68	12,16	8.11	5.41						-		
Vets 3rd	#	9	30	19	6	9	4	-	-	-	-	-	-	-	-
Scores for Vets 3rd	Score	Ducks	6-*0	10 - 19	20 - 29	30-39	40 - 49	50 - 29	69 - 09	70 - 79	80 - 89	66 - 06	100 - 109	110 - 129	130 - 149

Most Ducks for Vets 3rd	rd
Name	Ducks
Allan, C	1
Buckett, Ray	1
Mills, John	1
Morris, I	1
Ray, David	1
Thomas, P	1

15.43

18,33

110 9

ம Θ

8

4

833

2 8

위

디

8

8 8

110 110

> ω σ

										Ű	Ğ			Aval	Doc	-	10	1 0
		%	8,11	40.54	25.68	12.16	8,11	5,41								-	-	
Lact of the Land	vers aru	#	9	8	19	6	9	4		-				-		-	-	74
	Scores for yets sru	Score	Ducks	6-*0	10 - 19	20 - 29	30 - 39	40 - 49	50 - 59	69 - 09	20 - 79	80 - 89	66-06	100 - 109	110 - 129	130 - 149	150+	Totals

21,86

43.67

뗦

37.6

Thomas, Dave Bakker, Greg Ray, David

Avg

Runs

Most Runs for Vets 3rd

Most Ducks for Vet	Name	Allan, C	Buckett, Ray	Mills, John	Morris, I	Time and



Innings: All Innings
Finals: Not Incl. Finals
Comp: Veterans
Season: 2006/2007
Team: Vets 3rd

ling Statistics	
Воw	

Most Wickets fo

d Most Wick	ent	ne Basin Allan, C	Thomas, Dave
Best Performances for Vets 3rd	Opponent	Rnd 7 vs The Basin	
erformai	Runs	2/39	
Best P	Name	Treloar, Phil	

Wicket Hauls for Vets	3rd	#	17	9	-			-1		٠,		1	
Wicket Hau	ð	Haul	1	2	С	4	-	ı,	9	7	00	6	9
			_	_	1				\neg				
	Avg	14.83	38.4	5.2			DAY	14.00	14.00		Econ	2	2'67
ir Vets 3rd	Wickets	9	S	2	1 1 1 1 1 1 1 1 1 1 1 1 1 1 1 1 1 1 1	ior vers or a	Wirkets	7	٥	e for Vets 3rd	Overs	12	17
>						₫			٦	e fc			

Best Bowling Avo

Treloar, Phil

Best Economy Rat

Name

Allan, C

Name

2	2'67	3,33		S/R	0	72	24
12	12	12	Vets 3rd	Overs	12	22	12
Tantrum, J	Mills, John	Mollica, T	Best Strike Rate for Vets 3rd	Name	Tantrum, J	Allan, C	Mills, John





Innings: All Innings Finals: Not Incl. Finals Comp: Veterans Season: 2006/2007 Team: Vets 3rd

Game Statistics

Count Results For Vets 3rd Result Totals 옻 SSOT

Rnd 7 vs The Basin Lowest Score for Vets 3rd Rnd 5 vs Knox Highest Score for Vets 3rd Opponent 5/115 Score 7/186 Score

Summary for Vets 3rd	p.
Bowling	
Innings	8
Delarations	1
Overs	215.2
Maidens	8
Wickets	37
Rurs	1114
Rurs / Over	5.17
Runs / Wicket	30.11
Balls / Wicket	34.92
Вуес	83
LegByes	88
Wdes	83
NoBalls	83
Total Extras	117

rd		8	1	284	-	В	1124	3,96	20.44	30.98	25	9	4	23	132
Summary for Vets 3rd	Batting	Innings	Dedarations	Overs	Maiders	Wickets	Rurs	Rurs / Over	Rurs / Wicket	Balls / Wicket	Byes	LegByes	Wdes	NoBalls	Total Extras





Innings: All Innings
Finals: Not Incl. Finals
Comp: Juniors
Season: 2006/2007
Team: All Teams

Junior Club Champion































247

274



¥ 8 8

84

Θ

27.33

38,71

17.43

12.92

 \aleph

웨∞

11.25

ឌាខាខ

	5	7	



Points

RunOuts

Strimp

Cat

Avg

ம

엄

25.67 8.11

8 420

ø

10.5

티디디티

23.43 18.83

Θ

ĸ

94.67

報 路 路 路 路

Butcher, Jarrod

Bakes, Matt Holst, Brett

Hutchins, Matt

88 378 88 똃 83

Я

ω

В

39,71 20.57 19.78

σ σ

8

의의의의의

Mdnerney, Wayne

Phillips, Josh

Grasser, Simon

McInerney, Scott Hoggett, Daniel

McGown, Troy

Hawkes, Jayder

Smith, Kurt

Ħ

14.11

12.56

9.11

回路 Я 22.64

디

% 8

9

24.78 19.88 12.18 10,13

9

Gregory, Mitchell

Withers, Drew

Mostert, Corne

위위 Я

Hutchins, Micheal

Gould, Patrick

Morello, Ben

Wylde, Dylan

Gregory, Joshua

19,6

15.25

2 2 2 2 2 2 2

Я

σ

8.4

이유

ω

12,06

위





















Innings: All Innings	
Finals: Not Incl. Finals	
Comp: Seniors	
Season: 2006/2007	
Team: All Teams	

Senior Club Champion

Points	889	602	268	561	501	486	463	459	423	379	37.7	990	329	326	349	344	342	331	329	326
RunOuts			-			1							-			2				1
Strumb		-	-	-		-		-	-	-	-	-	-	-	1	-	1	-	-	-
Cat	1	2	5	3	7	8	1	8	3	14	3	1	3	2	18	2	5	2	9	5
Avg	14.71	12.1	32.3	8,18	16.56		11	22	6,13	-	13,65	13.91	12,67	14.78	-	20.35	27.18	11.71	24	43.25
Wickets	72	31	10	17	83		19	3	8		8	83	9	139		83	11	72	3	4
Avg	33	21.75	32,3	50.29	83	43.78	28.67	28.73	4	22.36	19.5	16	33,13	22.33	20.18	6.83	18.45	6	31,89	92
Runs	288	28	323	352	225	394	172	316	308	246	28	22	392	29	222	83	203	22	282	208
Games	11	11	10		110	6	7	01	10	11	11	6	8	6	11	17	14	6	11	11
Name	Candan, Jarrod	Wld, Adam	Butcher, Jarrod	Taylor, Smon	Metherell, Adam	Blizzard, Brendan	Small, Shannon	Marget, Rhys	Cottle, Rob	McInerney, Wayne	Taylor, Richard	Crook, Greg	Mills, John	Thorpe, Jarrod	Mdean, Ben	Hanood, Mark	Thomas, Zane	Lines, Blake	Hoggett, Bart	Van Lith, Matt







1st XI Players Player of the Year

This trophy is determined by each player in the 1st XI casting a 3,2,1 vote to the 3 best players at the conclusion of each game. This was first awarded in 2002-2003. In an 11 game season the maximum number of votes a player could receive is: 363

	2006-2007	
Rank	Name	Votes
1	Condon, Jarrod	150
2	Wild, Adam	128
3	Thorpe, Jarrod	92
4	Butcher, Jarrod	86
5	Reid, Sean	69
6	Small, Shannon	54
7	McInerney, Wayne	48
8	McKinnon, Jeremy	47
9	Marget, Rhys	44
10	Dalton, Mark	29
11	Zandt, Adrian	24
12	Blizzard, Brendan	12
13	Rutter, Andrew	10
14	Fisher, Sam	5
15	Van Lith, Matt	4

	2005-2006		2004/2005				2003/2004		2002-2003			
#	Name	Votes	#	# Name Votes #		Name	Votes	#	Name	Votes		
1	Butcher, Jarrod	122	1	Wild, Adam	148	1	Marget, Rhys	152	1	Christiansen, Scott		
2	Ott, Matt	96	2	Christiansen, Scott	147	2	Wild, Adam	112	2			
3	Adams, Daniel	91	3	Cetrola, Troy	119	3	Zandt, Adrian	84	3			
4	Wild, Adam	64	4	Zandt, Adrian	118	4	Dalton, Mark	82	4			
5	Mackinnon, Jeremy	63	5	Thorp, Jarrod	78	5	Christiansen, Scott	80	5			



Innings: All Inning	
Finals: Not Incl. Finals	
Comp: All Comps	
Season: 2006/2007	
am: All Teams	

Team of the Year





2006/2007 Trophy Winners

Club Champion: Jarrod Condon 687.6 Points **Junior Club Champion:** Matt Hutchins 451 Points

Frank Smith Award (Veterans. Formerly Ladies Team): David Thomas

Graham Yallop Award (Most Improved Senior): Sean Reid Peter Place Award (Most Improved Junior): Josh Gregory Marc Iacuone One Day Player of the Year: Mark Hancock

Best Senior Clubman: Rhys Thomas **Best Junior Clubman:** Ross Gregory **Presidents Award:** Andrew Hawkes

1st XI Bowling: Adam Wild (31 Wickets @ 21.1)

1st XI Batting: Jarrod Butcher (323 Runs @ 32.3)

1st XI Captains Award:

1st XI Players Player Award: Jarrod Condon

1st XI Player of the finals: Adam Wild

2nd XI Bowling: Richard Taylor (20 Wickets @ 13.65)

2nd XI Batting: Brendan Blizzard (368 Runs @ 61.3)

2nd XI Captains Award: Matthew Young 2nd XI Player of the finals: Adam Metherall

3rd XI Bowling: Blake Lines (22 Wickets @ 10.86)

3rd XI Batting: Simon Taylor (306 Runs @ 76.5)

3rd XI Captains Award: Greg Crooke 3rd XI Player of the finals: Daine Vernon

4th XI Bowling: Mark Hancock (23 Wickets @ 20.35)

4th XI Batting: Steve McKinnon (274 Runs @ 19.57)

4th XI Captains Award: Ashley Hawkes





U/17-1's Bowling: Simon Grasser (16 Wickets @ 12.06)

U/17-1's Batting: Josh Phillips (213 Runs @ 52) U/17-1's Coaches Award: Josh Gregory, Matt Bleach

U/17-1's Player of Finals: Josh Gregory

U/17-2's Bowling: Matt Hutchins (15 Wickets @ 12) **U/17-2's Batting:** Matt Bakes (220 Runs @ 27.5)

U/17-2's Coaches Award: Bart Hoggett

Vets 1st Captains Award: Jon Magill Vets 2nd Captains Award: David Hancock Vets 3rd Captains Award: Greg Bakker

Individual Awards

Wayne McInerney	116 Runs	1 st XI	Round 2 vs Johnson Park
Jarrod Butcher	155 Runs	1 st XI	Round 5 vs The Basin
Adam Wild	16.5 Overs 6/34	1 st XI	Round 8 vs Lysterfield
Rhys Marget	107 Runs		Round 9 vs Upper FTG
Brendan Blizzard	208* Runs	2 nd XI	Round 1 vs Knoxfield
Simon Taylor	213 Runs		Round 2 vs Belgrave
Breat Adams	172 Runs		Round 3 vs Auravale
Blake Lines	24 Overs 8/35	3 rd XI	Round 9 vs Knoxfield
John Mills	112 Runs	3 rd XI	Round 10 vs Upper FTG

Association Nominations

Adam Wild: 31 Wickets @ 12.1 Brendan Blizzard: 368 Runs @ 61.33 Mark Hancock: 23 Wickets @ 20.35

Representative Cricketers

Wayne McInerney played for the Outer East Eagles in the Dowling Shield, Scott Wilson and Michael Hutchins were State Final Runners-up with Broadmeadows in the RM Hatch shield. Danielle Montague played in the U/15 Girls Championship with the Outer East Region and from our U/13's, Brett Holst was selected in the Russell Allen Shield (U/14), Scott McInerney in the Mitchell Shield and Dylan Wylde in the Josh Brown Plate. (both U/12)

